

Entry 1 School Information

Created: 07/26/2017 • Last updated: 07/28/2017

Please be advised that you will need to complete this cover page (including signatures) <u>before</u> all of the other tasks assigned to you by your authorizer are visible on your task page. While completing this task, please ensure that you select the correct authorizer **(as of June 30, 2017)** or you may not be assigned the correct tasks.

a. SCHOOL NAME AND BEDS# SUCCESS ACADEMY CS WILLIAMSBURG (SUNY Trustees)

(Select name from the drop down menu)

b. CHARTER AUTHORIZER SUNY Authorized Charter School

(For technical reasons, please re select authorizer name from the drop down menu).

c. DISTRICT / CSD OF LOCATION NYC CSD 14

d1. SCHOOL INFORMATION

PRIMARY ADDRESS	PHONE NUMBER	FAX NUMBER	EMAIL ADDRESS
183 South 3rd St., 4th Floor			

d2. PHONE CONTACT NUMBER FOR AFTER HOURS EMERGENCIES

e. SCHOOL WEB ADDRESS (URL)	www.successacademies.org
Emergency Phone Number (### ### ####)	
Title	Associate Director of Operations
Contact Name	Leah Kahn

- f. DATE OF INITIAL CHARTER 01/2012
- g. DATE FIRST OPENED FOR 08/2012
 INSTRUCTION

i. TOTAL ENROLLMENT ON JUNE 486

30, 2017

j. GRADES SERVED IN SCHOOL YEAR 2016-17

Check all that apply

Grades Served	K, 1, 2, 3, 4, 5
k1. DOES THE SCHOOL	Yes

CONTRACT WITH A CHARTER OR EDUCATIONAL MANAGEMENT ORGANIZATION?

k2. NAME OF CMO/EMO AND ADDRESS

NAME OF CMO/EMO	Success Academy Charter Schools
PHYSICAL STREET ADDRESS	95 Pine Street, Floor 6
CITY	New York
STATE	NY
ZIP CODE	10005
EMAIL ADDRESS	

I1. FACILITIES

Does the school maintain or operate multiple sites?

No, just one site.

I2. SCHOOL SITES

Please list the sites where the school will operate for the upcoming school year.

	Physical Address	Phone Number	District/CSD	Grades Served at Site	School at Full Capacity at Site	Facilities Agreement
Site 1 (same as primary site)	183 South 3rd Street, 4th Floor, Brooklyn, NY 11211		CSD 14	К 5	Yes	DOE space
Site 2						
Site 3						

I2a. Please provide the contact information for Site 1.

	Name	Work Phone	Alternate Phone	Email Address
School Leader	Chelsey Palmer			
Operati onal Leader	Dawn Antoine			
Complia nce Contact				
Complai nt Contact				

m1. Is the school or are the Yes

school sites co-located?

m2. Please list the terms of your current co-location.

	Date school will leave current co location	Is school working with NYCDOE to expand into current space?	If so, list year expansion will occur.	Is school working with NYCDOE to move to separate space?	If so, list the proposed space and year planned for move	School at Full Capacity at Site
Site 1 (primar y site)						
Site 2						
Site 3						

n1. Were there any revisions to No the school's charter during the 2016-17 school year? (Please include approved or pending material and non-material charter revisions).

Yvonne Chan (Assistant General Counsel)

Individual(s) Who Completed the 2016-17 Annual Report.

o. Name and Position of

p. Our signatures below attest that all of the information contained herein is truthful and accurate and that this charter school is in compliance with all aspects of its charter, and with all pertinent Federal, State, and local laws, regulations, and rules. We understand that if any information in any part of this report is found to have been deliberately misrepresented, that will constitute grounds for the revocation of our charter. Check YES if you agree and then use the mouse on your PC or the stylist on your mobile device to sign your name).

Yes

Signature, Head of Charter School



Signature, President of the Board of Trustees



Date

2017/07/27

Thank you.



Last updated: 07/28/2017

1. NEW YORK STATE REPORT CARD

URL is not available

Provide a direct URL or web link to the most recent New York State School Report Card for the charter school (See https://reportcards.nysed.gov/).

(Charter schools completing year one will not yet have a School Report Card or link to one. Please type "URL is not available" in the space provided).



Entry 4 Expenditures per Child

Last updated: 08/01/2017

Financial Information

This information is required of ALL charter schools. Provide the following measures of fiscal performance of the charter school in Appendix B (Total Expenditures and Administrative Expenditures Per Child):

1. Total Expenditures Per Child

To calculate **'Total Expenditures per Child'** take <u>total expenditures</u> (from the unaudited 2016-17 Schedule of Functional Expenses) and <u>divide by</u> the year end FTE student enrollment. (Integers Only. No dollar signs or commas).

Note: The information on the Schedule of Functional Expenses on pages 41-43 of the Audit Guide can help schools locate the amounts to use in the two per pupil calculations: <u>http://www.p12.nysed.gov/psc/AuditGuide.html</u>

Line 1: Total Expenditures	8738777
Line 2: Year End FTE student enrollment	509
Line 3: Divide Line 1 by Line 2	17164

2. Administrative Expenditures per Child

To calculate **'Administrative Expenditures per Child**' To calculate "Administrative Expenditures per Child" first *add* together the following:

1. Take the <u>relevant portion</u> from the 'personnel services cost' <u>row</u> and the 'management and general' <u>column</u> (from the unaudited 2016 17 Schedule of Functional Expenses)

2. Any contracted administrative/management fee paid to other organizations or corporations

3. Take the total from above and <u>divide</u> it by the year end FTE enrollment. The relevant portion that must be included in this calculation is defined as follows:

<u>Administrative Expenditures:</u> Administration and management of the charter school includes the activities and personnel of the offices of the chief school officer, the finance or business offices, school operations personnel, data management and reporting, human resources, technology, etc. It also includes those administrative and management services provided by other organizations or corporations on behalf of the charter school for which the charter school pays a fee or other compensation. Do not include the FTE of personnel whose role is to directly support the instructional program.

Notes:

The information on the Schedule of Functional Expenses on pages 41-43 of the Audit Guide can help schools locate the amounts to use in the two per pupil calculations: http://www.p12.nysed.gov/psc/AuditGuide.html.

Employee benefit costs or expenditures should not be reported in the above calculations.

Line 1: Relevant Personnel Services Cost (Row)	258446
Line 2: Management and General Cost (Column)	1078356
Line 3: Sum of Line 1 and Line 2	1336802
Line 5: Divide Line 3 by the Year End FTE student enrollment	2626

Thank you.

Charter Schools Institute The State University of New York GENERAL INSTRUCTIONS FOR ANNUAL BUDGET/QUARTERLY REPORT TEMPLATE TABS		
Instructions	Provides description of tabs and input requirements.	
Funding by District	Charter School Tuition Rates	
BLUE tabs require input of info 1.) Name of School	Select school name from list. >Enter contact information.	
2.) Enrollment	Enter enrollment information for Annual Budget (& Revisions) and Quarterly Actuals. Includes: >Enrollment by Grade >Enrollment by District	
3.) Staffing Plan	Enter staffing plan information for Annual Budget (& Revisions) and Quarterly Actuals. Includes: >Full Time Equivalent (FTE), by Position Category, By Quarter	
<u>4.) Yearly Budget</u>	Enter Yearly Budget information. Includes: >"Pior Year" column may be completed based upon preliminary data, and adjusted with Annual Audited data when the Quarter 2 Actuals are being submitted. (Note: Quarterly Revenue allocation may be set >Budgeted Enrollment data and Per Pupil Revenue for the current year are populated based upon input on tab "2.) Enrollment." >Budgeted FTE for current year is populated based upon input on tat "3.) Staffing Plan." >All other sources of revenue >All expenses >Budget Revisions, as necessary and <i>approved</i> by the school's Board of Directors, should be submitted when submitting Quarterly	
5.) Balance Sheet	Enter Balance Sheet information for EdCorps. Separate schools merged into a primary EdCorp should NOT use this tab. >"Pior Year" column may be completed based upon preliminary data and adjusted with Annual Audited data when the Quarter 2 Actuals are being submitted.	

6.) Quarterly Report	Enter Actual Quarterly Report information . Includes: >Actual Enrollment data and Per Pupil Revenue for the current year are populated based upon input on tab "2.) Enrollment." >Actual FTE for current year is populated based upon input on tab "3.) Staffing Plan." >All other sources of revenue >All expenses		
7.) Annual Report Requirement	Complete when submitting Actual Quarter 4.		
CE	LL COLORS & GUIDANCE COMMENTS		
CE	LL COLORS & GUIDANCE COMMENTS		
CE = Enter information into the light BL			
] = Enter information into the light BL			

Ver. 20170606

Charter Funding Alphabetical By NYS School District * (Sum of Charter School Basic Tuition and Supplemental Basic Tuition)



ANNUAL BUDGET & QUARTERLY REPORT TEMPLATE

Success Academy Charter School - Williamsburg

SCHOOL

	Over a set of a set of a set of the set of t
Name:	Success Academy Charter School - Williamsburg

CONTACT INFORMATION

Contact Name:	Garrick Wong
Contact Title:	Senior Accountant
Contact Email:	
Contact Phone:	

REPORT PERIOD

Current Academic Year:	2017-18
Prior Academic Year:	2016-17

SUCCESS ACADEMY CHARTER SCHOOL - WILLIAMSBURG

2017-18

			ENR	OLLMENT	BY GRADE	S	
GRADES	К	1	2	3	4	5	6
INITIAL BUDGETED ENROLLMENT	90	90	90	90	96	0	0
TOTAL ENROLLMENT = 456		-					

		PRIOR YEAR	ANNUAL BUDGET TOTAL DISTRICTS/ENROLLMENT BY QUARTER							
		ACTUAL	QUAR	TER 1	QUAR	TER 2	QUAR	TER 3		
			Original	Revised	Original	Revised	Original	Revised		
NUMBER OF SCHOO	L DISTRICTS ENROLLED:	0	1	0	1	1 0 1 0				
NUMBER OF STUDE	NTS ENROLLED:	0	433.2	0	433.2 0 433.2 0			0		
			COMPLETELY BLANK. If budget revisions ARE made, the entire "REV affected quarter(s) must be completed on tabs 2, 3 and 4. ANNUAL BUDGET					REVISED		
		PRIOR YEAR	unootou qui							
		PRIOR YEAR 2016-17	QUAR		AN		ET	TER 3		
					AN	NUAL BUDG	ET	TER 3 <i>Revised</i> Budgeted		
PRIMARY/OTHER	DISTRICT NAME(S)	2016-17	QUAR Original	TER 1 Revised	AN QUAR Original	NUAL BUDG TER 2 Revised	ET QUAR Original	Revised		
PRIMARY/OTHER PRIMARY District	DISTRICT NAME(S) NYC CHANCELLOR'S OFFICE	2016-17 Actual	QUAR Original Budgeted	TER 1 <i>Revised</i> Budgeted	AN QUAR Original Budgeted	NUAL BUDG TER 2 Revised Budgeted	ET QUAR Original Budgeted	Revised Budgeted		

		PRIOR YEAR			AN	NUAL BUDG	θET	
		2016-17	QUAR	TER 1	QUAR	TER 2	QUAR	TER 3
			Original	Revised	Original	Revised	Original	Revised
		Actual	Budgeted	Budgeted	Budgeted	Budgeted	Budgeted	Budgeted
PRIMARY/OTHER	DISTRICT NAME(S)	Enrollment						

7	8	9	10	11	12
0	0	0	0	0	0

			ACTUAL Q	UARTERLY		
		тоти	AL DISTRICT	-	ENT	
QUAR	TER 4	QUARTER 1	QUARTER 2	QUARTER 3	QUARTER 4	
Original	Revised	Actual	Actual	Actual	Actual	
1	0	0	0	0	0	
433.2	0	0	0	0	0	
the 'REVISED	Column(s)					
udget columns						
-						
		ACTUA	L ENROLLN	IENT BY QU	ARTER	
QUAR	TER 4	QUARTER 1	QUARTER 2	QUARTER 3	QUARTER 4	
Original	Revised					
Budgeted	Budgeted	Actual	Actual	Actual	Actual	
Enrollment	Enrollment	Enrollment	Enrollment	Enrollment	Enrollment	
433.2						



		ACTUAL ENROLLMENT BY QUARTER								
QUAR	TER 4	QUARTER 1	QUARTER 2	QUARTER 3	QUARTER 4					
Original	Revised									
Budgeted	Budgeted	Actual	Actual	Actual	Actual					
Enrollment	Enrollment	Enrollment	Enrollment	Enrollment	Enrollment					

ACADEMY CHARTER SCHOOL - \ 2017-18

SUCCESS ACADEMY CHARTER SCHOOL - WILLIAMSBURG 2017-18

PLAN - FULL TIME EQUIVALI

STAFFING PLAN - FULL TIME EQUIVALENT ("FTE")

*NOTE: Enter the number of FTE positions in the "blue" cells.	*NOTE: Enter the number of FTE positions in the "blue" cells.		*NOTE: If there are NO budget revisions at the time of quarterly submittal leave the 'REVISED' Column(s) COMPLETELY BLANK.								
ADMINISTRATIVE PERSONNEL FTE	ADMINISTRATIVE PERSONNEL FTE	PRIOR YEAR				ANNUAL BU	DGETED FTE				
		2016-17	G	Q1 Q2		(Q3	Q4			
		ACTUAL	Original	Revised	Original	Revised	Original	Revised	Original	Revised	
Executive Management	Executive Management		0.0		0.0		0.0		0.0		
Instructional Management	Instructional Management		2.0		2.0		2.0		2.0		
Deans, Directors & Coordinators	Deans, Directors & Coordinators		2.0		2.0		2.0		2.0		
CFO / Director of Finance	CFO / Director of Finance		0.0		0.0		0.0		0.0		
Operation / Business Manager	Operation / Business Manager		4.0		4.0		4.0		4.0		
Administrative Staff	Administrative Staff		0.0		0.0		0.0		0.0		
TOTAL ADMINISTRATIVE STAFF	TOTAL ADMINISTRATIVE STAFF	0.0	8.0	0.0	8.0	0.0	8.0	0.0	8.0	0.0	

INSTRUCTIONAL PERSONNEL FTE	INSTRUCTIONAL PERSONNEL FTE	PRIOR YEAR	ANNUAL BUDGETED FTE							
		2016-17	C	21	Q	2	C	3	C	4
		ACTUAL	Original	Revised	Original	Revised	Original	Revised	Original	Revised
Teachers - Regular	Teachers - Regular		15.0		15.0		15.0		15.0	
Teachers - SPED	Teachers - SPED		10.0		10.0		10.0		10.0	
Substitute Teachers	Substitute Teachers		0.0		0.0		0.0		0.0	
Teaching Assistants	Teaching Assistants		12.0		12.0		12.0		12.0	
Specialty Teachers	Specialty Teachers		5.0		5.0		5.0		5.0	
Aides	Aides		0.0		0.0		0.0		0.0	
Therapists & Counselors	Therapists & Counselors		1.0		1.0		1.0		1.0	
Other	Other		0.0		0.0		0.0		0.0	
TOTAL INSTRUCTIONAL	TOTAL INSTRUCTIONAL	0.0	43.0	0.0	43.0	0.0	43.0	0.0	43.0	0.0

NON-INSTRUCTIONAL PERSONNEL FT	ENON-INSTRUCTIONAL PERSONNEL FTE	PRIOR YEAR		ANNUAL BUDGETED FTE						
		2016-17	Q	1	Q	2	Q	3	Q	4
		ACTUAL	Original	Revised	Original	Revised	Original	Revised	Original	Revised
Nurse	Nurse		0.0		0.0		0.0		0.0	
Librarian	Librarian		0.0		0.0		0.0		0.0	
Custodian	Custodian		0.0		0.0		0.0		0.0	
Security	Security		0.0		0.0		0.0		0.0	
Other	Other		0.0		0.0		0.0		0.0	
TOTAL NON-INSTRUCTIONAL	TOTAL NON-INSTRUCTIONAL	0.0	0.0	0.0	0.0	0.0	0.0	0.0	0.0	0.0
				•	•		•	-		·
TOTAL PERSONNEL SERVICE FTE	TOTAL PERSONNEL SERVICE FTE	0.0	51.0	0.0	51.0	0.0	51.0	0.0	51.0	0.0

ACADEMY CHARTER SCHOOL - V 2017-18

PLAN - FULL TIME EQUIVALI

*NOTE: Enter the number of FTE	ld be input.
positions in the "blue" cells.	-

***NOTE:** State the assumptions that are being made for personnel FTE levels.

ADMINISTRATIVE PERSONNEL FTE		Description of Assumptions
	Q4	
	Actual	
Executive Management		
Instructional Management		
Deans, Directors & Coordinators		
CFO / Director of Finance		
Operation / Business Manager		
Administrative Staff		
TOTAL ADMINISTRATIVE STAFF	0.0	

INSTRUCTIONAL PERSONNEL FTE		Description of Assumptions
	Q4	
	Actual	
Teachers - Regular		
Teachers - SPED		
Substitute Teachers		
Teaching Assistants		
Specialty Teachers		
Aides		
Therapists & Counselors		
Other		
TOTAL INSTRUCTIONAL	0.0	

NON-INSTRUCTIONAL PERSONNEL FTE		Description of Assumptions
	Q4	
	Actual	
Nurse		
Librarian		
Custodian		
Security		
Other		
TOTAL NON-INSTRUCTIONAL	0.0	

TOTAL PERSONNEL SERVICE FTE	0.0		
-----------------------------	-----	--	--

					SUCC	CESS ACAI	Budget /	RTER SCH Operating 2017-18		LIAMSBUF	₹G			
Total Revenue		-	1,856,717	-	-	1,856,717	-	-	1,856,717	-	-	1,856,717	-	
fotal Expenses		-	1,902,250	-	-	1,902,250	-	-	1,902,250	-	-	1,902,250	-	
Net Income		-	(45,533)	-	-	(45,533)	-	-	(45,533)	-	-	(45,533)	-	
Actual Student Enrollment		-	433	-	-	433	-	-	433	-	-	433	-	
		Prior Year Actua	1st Q	uarter - 7/1 -	9/30	2nd Qi	arter - 10/1 -	12/31	3rd C	uarter - 1/1 -	3/31	4th C)uarter - 4/1 -	6/30
		2016-17												
		Revenue Per	Original	Revised		Original	Revised		Original	Revised		Original	Revised	
		Pupil	Budget	Budget	Variance	Budget	Budget	Variance	Budget	Budget	Variance	Budget	Budget	Varian
		Allocate Per			there are NC) budget review	no of the time	of quartarly	when it all look					
REVENUE		Pupil Revenue) budget revision ade, the entire								
REVENUES FROM STATE SOURCES	2017-18	by Quarter		n buuyet iev	ISIONS ARE II	idue, ine entire	REVISED	budget colum	is for the allet	leu quarter(s) musi be con	ipieleu on lab	5 Z, J anu 4.	
Per Pupil Revenue	Per Pupil Rate	PPR %/Qtr->	25.0%	25.0%		25.0%	25.0%		25.0%	25.0%		25.0%	25.0%	
NYC CHANCELLOR'S OFFICE	14,527	-	1,573,274	-	-	1,573,274	-	-	1,573,274	-	-	1,573,274	-	
-	-		-	-	-	-	-	-	-	-	-	-	-	
-	-		-	-	-	-	-	-	-	-	-	-	-	
-	-		-	-	-	-	-	-	-	-	-	-	-	
-	-		-	-	-	-	-	-	-	-	-	-	-	
-	-		-	-	-	-	-	-	-	-	-	-	-	
-	_		-	-	-	-	-	-	_	-	-	-	-	
-	_		-	-	-	-	-	-	_	-	-	-	-	
-	_		-	-	-	-	-	-	_	-	-	-	-	
-	_		-	-	-	-	-	-	_	-	-	-	-	
-	_		-	-	-	-	-	-	-	-	-	-	-	-
_	_		-	-	-	-	-	_	-	-	_	-	-	
_	_		-	-	-	-	-	-	-	-	-	-	-	
_	_		-	-	-	-	-	-	-	-	-	-	-	
-	_		-	-	-	-	-	-	-	-	-	-	-	-
ALL OTHER School Districts: (Weighted Avg)	_		-	-	-	-	-	-	-	-	-	-	-	
TOTAL Per Pupil Revenue (Weighted Average														
Per Pupil Funding)	14,527	-	1,573,274	-	-	1,573,274	-	-	1,573,274	-	-	1,573,274	-	
Special Education Revenue			172,574		-	172,574		_	172,574		-	172,574		
Grants			,			, <u>.</u>			,			,		
Stimulus			-		-	-		-	-		-	-		
DYCD (Department of Youth and Community D	evelopment)		-		-	-		-	-		_	-		
Other	,		37,364		-	37,364		-	37,364		-	37,364		
NYC DoE Rental Assistance														
Other					_	-			_		_	_		
TOTAL REVENUE FROM STATE SOURCES			1,783,211	-		1,783,211			1,783,211	_		1,783,211	-	
TOTAL REVENUE TROM STATE SOURCES			1,703,211	-	-	1,703,211	-	-	1,705,211	-	_	1,705,211	-	
REVENUE FROM FEDERAL FUNDING		1												
IDEA Special Needs			6,516			6,516		-	6,516		_	6,516		
Title I			35,910		-	35,910		-	35,910			35,910		
Title Funding - Other			2,075		-	2,075			2,075			2,075		
School Food Service (Free Lunch)			2,075		-	2,075		-	2,075			2,013		
Grants					_			_			_			L
Charter School Program (CSP) Planning & Impl	ementation		-		-	-		_	_		_	-		
Other	e.nonuuon		-			-			_					
Other														
			44,501		=	44,501		=	44,501			<u>-</u> 44,501		
TOTAL REVENUE FROM FEDERAL SOURCES			44,301	-	-	44,501	-	-	44,001	-	-	44,501	-	<u> </u>
LOCAL and OTHER REVENUE		1												
Contributions and Donations			-			-		-	_					
Fundraising			-		-	-		-	-			-		
Fundraising Erate Reimbursement			- 10,967		-	- 10,967		-	- 10,967		-	- 10,967		<u> </u>
					-			-	10,967			10,967		
Earnings on Investments Interest Income			-		-	-		-	-		-	-		L
			-		-	-		-	-		-	-		
Food Service (Income from meals)			-		-	-		-	-		-	-		
Text Book			-		-	-		-	-		-	-		L
OTHER			18,037		Ξ	18,037			18,037			18,037 29,005		
TOTAL REVENUE FROM LOCAL and OTHER SOU			29,005			29,005			29,005					

	SUCCESS ACADEMY CHARTER SCHOOL - WILLIAMSBURG Budget / Operating Plan 2017-18												
Total Revenue	· ·	1,856,717	-	-	1,856,717	-	-	1,856,717	-	-	1,856,717	-	-
Total Expenses	-	1,902,250	-	-	1,902,250	-	-	1,902,250	-	-	1,902,250	-	-
Net Income	-	(45,533)	-	-	(45,533)	-	-	(45,533)	-	-	(45,533)	-	-
Actual Student Enrollment	-	433	-	-	433	-	-	433	-	-	433	-	-
	Prior Year Actua 2016-17	1st Q	uarter - 7/1 - 9/3	0	2nd Qu	uarter - 10/1 ·	- 12/31	3rd C)uarter - 1/1 - 3	3/31	4th Q)uarter - 4/1 - 6	6/30
	Revenue Per	Original	Revised		Original	Revised		Original	Revised		Original	Revised	
	Pupil	Budget	Budget V	ariance	Budget	Budget	Variance	Budget	Budget	Variance	Budget	Budget	Variance
TOTAL REVENUE	<u> </u>	<u>1,856,717</u>	=	<u>-</u>	<u>1,856,717</u>	=	=	<u>1,856,717</u>	=	=	<u>1,856,717</u>	_	=

					SUCO	CESS ACAI	Budget	ARTER SCH / Operating 2017-18		LIAMSBU	RG			
Total Revenue		· · ·	1,856,717	-	-	1,856,717	-	-	1,856,717	-	-	1,856,717	-	
Total Expenses		-	1,902,250	-	-	1,902,250	-	-	1,902,250	-	-	1,902,250	-	
Net Income		-	(45,533)	-	-	(45,533)	-	-	(45,533)	-	-	(45,533)	-	
Actual Student Enrollment		-	433	-	-	433	-	-	433	-	-	433	-	
					0/00			40/04			0/04			
		Prior Year Actua	1st Q	uarter - 7/1 -	9/30		uarter - 10/1	- 12/31	3ra G	Quarter - 1/1	- 3/31	4th C	Quarter - 4/1	- 6/30
		2016-17												
		Revenue Per	Original	Revised		Original	Revised		Original	Revised		Original	Revised	
		Pupil	Budget	Budget	Variance	Budget	Budget	Variance	Budget	Budget	Variance	Budget	Budget	Variance
EXPENSES														
	Avg. No.													
ADMINISTRATIVE STAFF PERSONNEL COSTS	of Positions													
Executive Management	-		-		-	-		-	-		-	-		
Instructional Management	2.00		73,688		-	73,688		-	73,688		-	73,688		
Deans, Directors & Coordinators	2.00		35,000		-	35,000		-	35,000		-	35,000		
CFO / Director of Finance	-		-		-	-		-	-		-	-		
Operation / Business Manager	4.00		66,250		-	66,250		-	66,250		-	66,250		
Administrative Staff	=		-			-		=	-			-		
TOTAL ADMINISTRATIVE STAFF	8.00	-	174,938	-	-	174,938	-	-	174,938	-	-	174,938	-	
INSTRUCTIONAL PERSONNEL COSTS	45.00	L	005 000			005 000			005 000			005 000		
Teachers - Regular	15.00		205,632		-	205,632		-	205,632		-	205,632		
Teachers - SPED Substitute Teachers	10.00		171,360		-	171,360		-	171,360		-	171,360		
Teaching Assistants	12.00		160,191			160,191			160,191		-	160,191		
Specialty Teachers	5.00		131,733			131,733			131,733			131,733		
Aides	-		-		-	-		-	-		_	-		
Therapists & Counselors	1.00		16,250		-	16,250		-	16,250		-	16,250		
Other	-		-		-	-		-	-		-	-		
TOTAL INSTRUCTIONAL	43.00	-	685,166	-	-	685,166	-	-	685,166	-	-	685,166	-	
		· · · · ·							,		1	,		1
NON-INSTRUCTIONAL PERSONNEL COSTS														
Nurse	-		-		-	-		-	-		-	-		
Librarian	-		-		-	-		-	-		-	-		
Custodian	_		-		-	-		-	-		-	-		
Security	-		-		-	-		-	-		-	-		
Other			-			-		=	-		=	-		L
TOTAL NON-INSTRUCTIONAL	-	-	-	-	-	-	-	-	-	-	-	-	-	
SUDTOTAL DEDRONNEL SERVICE COSTS	51.00		860,104	-	_	860,104	_		860,104			860,104	-	1
SUBTOTAL PERSONNEL SERVICE COSTS	51.00		000,104	-	-	000,104	-	-	000,104	-	-	000,104	-	<u> </u>
PAYROLL TAXES AND BENEFITS														
Payroll Taxes			76,039		-	76,039		-	76,039		-	76,039		
Fringe / Employee Benefits			90,271		-	90,271		-	90,271		-	90,271		
Retirement / Pension			25,803		-	25,803		-	25,803		-	25,803		
TOTAL PAYROLL TAXES AND BENEFITS		-	192,113	-	-	192,113	-	-	192,113	-	-	192,113	-	
TOTAL PERSONNEL SERVICE COSTS	51.00		1,052,217	-	-	1,052,217	-	-	1,052,217	-	-	1,052,217	-	
		L												
Accounting / Audit			-		-	-		-	-		-	-		
Legal Management Company Fee			235,991		-	- 235,991		-	235,991		-	235,991		
Management Company Fee Nurse Services			200,991			255,991		-	255,991		-	235,991		
Food Services			-		-	-		-	-		-	-		
Payroll Services			9,470		-	9,470		-	9,470		-	9,470		
Special Ed Services			-		-	-		-	-		-	-		
Titlement Services (i.e. Title I)			-		-	-		-	-		-	-		
Other Purchased / Professional / Consulting			4,780		-	4,780		-	4,780		-	4,780		
TOTAL CONTRACTED SERVICES		-	250,241	-	Page 13 of		-	-	250,241	-	-	250,241	-	

				SUCO	CESS ACAI	Budget	ARTER SCH / Operating 2017-18		LIAMSBU	RG			
Total Revenue		1,856,717	-	-	1,856,717	-	-	1,856,717	-	-	1,856,717	-	
Total Expenses		1,902,250	_	-	1,902,250	_	-	1,902,250	_	-	1,902,250		-
Net Income		(45,533)	-		(45,533)	-		(45,533)	_	-	(45 500)	-	
Actual Student Enrollment		433			400	-	-	433			433		
	Prior Year Actua	1st C	uarter - 7/1 -	9/30	2nd Q	uarter - 10/1	- 12/31	3rd C	Quarter - 1/1	- 3/31	4th C	Quarter - 4/1	- 6/30
	2016-17										1		
	Revenue Per Pupil	Original Budget	Revised Budget	Variance	Original Budget	Revised Budget	Variance	Original Budget	Revised Budget	Variance	Original Budget	Revised Budget	Variance
		Duugei	Duuget	Variance	Duuget	Duugei	Vallance	Duugei	Duuget	Variance	Duuget	Duuget	Variance
SCHOOL OPERATIONS									1				
Board Expenses		-		-	-		-	-		-	-		-
Classroom / Teaching Supplies & Materials		50,014		-	50,014		-	50,014		-	50,014		-
Special Ed Supplies & Materials		-		-	-		-	-		-	-		-
Textbooks / Workbooks		-		-	-		-	-		-	-		-
Supplies & Materials other		18,990		-	18,990		-	18,990		-	18,990		-
Equipment / Furniture		22,016		-	22,016		-	22,016		-	22,016		-
Telephone		-		-	-		-	-		-	-		-
Technology		34,200		-	34,200		-	34,200		-	34,200		-
Student Testing & Assessment		2,010		-	2,010		-	2,010		-	2,010		-
Field Trips		13,727		_	13,727			13,727		_	13,727		
Transportation (student)		4,854			4,854			4,854			4,854		
Student Services - other		22,744			22,744			22,744			22,744		
		48,860		-	48,860		-	48,860		-	48,860		
Office Expense				-			-			-			
Staff Development		34,884		-	34,884		-	34,884		-	34,884		
Staff Recruitment		8,106		-	8,106		-	8,106		-	8,106		
Student Recruitment / Marketing		16,425		-	16,425		-	16,425		-	16,425		
School Meals / Lunch		91,196		-	91,196		-	91,196		-	91,196		-
Travel (Staff)		8,550		-	8,550		-	8,550		-	8,550		
Fundraising		-		-	-		-	-		-	-		-
Other		961			961			961			961		
TOTAL SCHOOL OPERATIONS	-	377,538	-	-	377,538	-	-	377,538	-	-	377,538	-	-
FACILITY OPERATION & MAINTENANCE													
Insurance		10,068		_	10,068			10,068		_	10,068		-
Janitorial		-					-	10,000			10,000		
Building and Land Rent / Lease / Facility Finance Interest		-		-	-		-	-		-	-		
		13,407		-	13,407		-	13,407		-	13,407		
Repairs & Maintenance				-	13,407		-	13,407		-	15,407		
Equipment / Furniture		-		-	-		-	-		-	-		
Security		-		-	-		-	-		-	-		
Utilities		-		=	-		=	-		=	-		=
TOTAL FACILITY OPERATION & MAINTENANCE		23,475	-	-	23,475	-	-	23,475	-	-	23,475	-	-
DEPRECIATION & AMORTIZATION		198,779		_	198,779		_	198,779		_	198,779		-
RESERVES / CONTINGENCY		- 190,779		-			-	-		-			-
TOTAL EXPENSES	<u>-</u>	<u>1,902,250</u>	-	<u>-</u>	<u>1,902,250</u>	=	<u>-</u>	<u>1,902,250</u>		<u>-</u>	<u>1,902,250</u>	<u>-</u>	
	. I	(45,533)	<u>-</u>	-	(45,533)	-	_	(45,533)	-	-	(45,533)	_	_

	SUCCESS ACADEMY CHARTER SCHOOL - WILLIAMSBURG Budget / Operating Plan 2017-18														
Total Revenue	-	·,,···											1,856,717		
Total Expenses	-	1,902,250	-	-	1,902,250	-	-	1,902,250	-	-	1,902,250	-	-		
Net Income	-	(45,533)	-	-	(-	-		-	-		-	-		
Actual Student Enrollment	-	433	-	-	433	-	-	433	-	-	433	-	-		
	Prior Year Actua	1st C	Quarter - 7/1 -	9/30	2nd Q	uarter - 10/1	- 12/31	3rd C	Quarter - 1/1	- 3/31	4th C	uarter - 4/1 -	6/30		
	2016-17														
	Revenue Per	Original	Revised		Original	Revised		Original	Revised		Original	Revised			
	Pupil	Budget	Budget	Variance	Budget	Budget	Variance	Budget	Budget	Variance	Budget	Budget	Variance		
ENROLLMENT - *School Districts Are Linked To Above Entries*							1								
Number of Districts:	-	1		-	1	-	-	1	-	-	1	-	-		
NYC CHANCELLOR'S OFFICE	-	433	-	-	433	-	-	433	-	-	433	-	-		
-	-	-	-	-		-	-		-	-		-	-		
	-	-				-						-			
-	-	-		-		-		-	-	-	-	-			
-	-	-	-	-	-	-	-	-	-	-	-	-			
-	-	-	-	-		-	-	-	-	-	-	-			
-	-	-	-	-	-	-	-	-	-	-	-	-			
-	-	-	-	-	-	-	-	-	-	-	-	-			
-	-	-	-	-		-	-	-	-	-	-	-			
-	-	-	-	-	-	-	-	-		-	-	-			
-	-	-		-		-	-		-	-		-			
-	-	-	-			-	-		-	-		-			
-	-	-		-		-			-			-			
ALL OTHER School Districts: (Weighted Avg)				-		_	_					-			
	-	433							-		-				
TOTAL ENROLLMENT	<u>=</u>	433	-	-	<u>433</u>	-	<u> </u>	<u>433</u>	-	<u> </u>	<u>433</u>	<u> </u>	:		
REVENUE PER PUPIL	-	4,286	-	_	4,286	-	_	4,286	-	_	4,286	-	-		
				_		-			_			-			
EXPENSES PER PUPIL	-	4,391	-	-	4,391	-	-	4,391	-	-	4,391	-	-		

				CESS AC		ARTER SCH	100L - WILLI
			Budget		ig Flan	2017-18	
lotal Revenue		7,426,868	7,426,868		7,426,868	7,426,868	
Fotal Expenses		7,609,001	7,609,001		(7,609,001)		
Vet Income		(182,133)	(182,133)	_	(182,133)		
Actual Student Enrollment		(102,100)	(102,100)	-	(102,100)	(102,100)	
			Total Year		VARI/ Original	Revised	
		Original Budget	Revised Budget	Variance	Budget vs. PY Budget	Budget vs.	DESCRIPT
REVENUE						I	
REVENUES FROM STATE SOURCES	2017-18						
	er Pupil Rate						
NYC CHANCELLOR'S OFFICE	14,527	6,293,096	6,293,096	-	6,293,096	6,293,096	
-	-	-	-	-	-	-	
-	-	-	-	-	-	-	
-	-	-	-	-	-	-	
-	-	-	-	-	-	-	
-	-	-	-	-	-	-	
-	-	-	-	-	-	-	
-	-	-	-	-		-	
-	-	-	-	-	-	-	
-	-	-	-	-	-	-	
-	-	-	-	-		-	
-	-	-	-	-		-	
-	-	-	-	-	-	-	
-	-	-	-	-	-		
ALL OTHER School Districts: (Weighted Avg)		-	_	-			
TOTAL Per Pupil Revenue (Weighted Average							
Per Pupil Funding)	14,527	6,293,096	6,293,096	-	6,293,096	6,293,096	
Special Education Revenue		690,295	690,295	-	690,295	690,295	
Grants			-		· · ·	· · · ·	
Stimulus		-	-	-	-	-	
DYCD (Department of Youth and Community Dev	velopment)	-	-	-		-	
Other		149,454	149,454	-	149,454	149,454	
NYC DoE Rental Assistance		-	-	-		-	
Other		=	=	=		<u> </u>	
TOTAL REVENUE FROM STATE SOURCES		7,132,845	7,132,845	-	7,132,845	7,132,845	
REVENUE FROM FEDERAL FUNDING							
IDEA Special Needs		26,064	26,064	-	26,064	26,064	
Title I		143,640	143,640	-	143,640	143,640	
Title Funding - Other		8,300	8,300	-	8,300	8,300	
School Food Service (Free Lunch)		-	-	-	-	-	
Grants							
Charter School Program (CSP) Planning & Imple	mentation	-	-	-		-	
Other		-	-	-		-	
Other				=		<u> </u>	
TOTAL REVENUE FROM FEDERAL SOURCES		178,004	178,004	-	178,004	178,004	
LOCAL and OTHER REVENUE							
Contributions and Donations		-	-	-	- 1	-	
Fundraising		-	-	-	-	-	
Erate Reimbursement		43,869	43,869	-	43,869	43,869	
Earnings on Investments		-	-	-		-	
Interest Income		-	-	-		-	
Food Service (Income from meals)		-	-	-	-	-	
Text Book		-	-	-	-	-	
OTHER		72,150	72,150	=	72,150	72,150	
TOTAL REVENUE FROM LOCAL and OTHER SOUR	CES	116,018	116,018	-	116,018	116,018	
			Page 16 of			· · · ·	

BURG

OF ASSUMPTIONS

			CESS ACA		ARTER SC	HOOL - WILLIAMSBURG
		5	•		2017-18	
Total Revenue	7,426,868	7,426,868	-	7,426,868	7,426,868	
Total Expenses	7,609,001	7,609,001	-	(7,609,001)	(7,609,001)	
Net Income	(182,133)	(182,133)	-	(182,133)	(182,133)	
Actual Student Enrollment				I		
		Total Year		VARI	ANCE	
				Original	Revised	
	Original	Revised		Budget vs.	Budget vs.	DESCRIPTION OF AS
	Budget	Budget	Variance	PY Budget	PY Budget	
TOTAL REVENUE	7,426,868	7,426,868	=	7,426,868	7,426,868	



				CESS AC		ARTER SC	HOOL - WILLIAMSBU
						2017-18	
Total Revenue		7,426,868	7,426,868	-	7,426,868	7,426,868	
Total Expenses		7,609,001	7,609,001	-	(7,609,001)		
Net Income		(182,133)	(182,133)	-	(182,133)		
Actual Student Enrollment		(,	(102,100)		(,,	(,,	
			Total Year		VARI	ANCE	
		Original Budget	Revised Budget	Variance	Original Budget vs. PY Budget	Revised Budget vs. PY Budget	DESCRIPTION OF
EXPENSES	Avg. No.						
ADMINISTRATIVE STAFF PERSONNEL COSTS	of Positions						
Executive Management	-	-	-	-	-	-	
Instructional Management	2.00	294,750	294,750	-	(294,750)		
Deans, Directors & Coordinators	2.00	140,000	140,000	-	(140,000)	(140,000)	
CFO / Director of Finance Operation / Business Manager	- 4.00	- 265,000	- 265,000	-	(265,000)	- (265,000)	
Administrative Staff	4.00	203,000	203,000		(203,000)	(203,000)	
TOTAL ADMINISTRATIVE STAFF	<u>-</u> 8.00	<u> </u>	<u>-</u> 699,750		<u>(699,750)</u>		
INSTRUCTIONAL REPRONNEL COSTS							
INSTRUCTIONAL PERSONNEL COSTS Teachers - Regular	15.00	822,528	822,528	-	(822,528)	(822,528)	
Teachers - SPED	10.00	685,440	685,440		(685,440)		
Substitute Teachers	-	-	-	-	- (000,440)	-	
Teaching Assistants	12.00	640,766	640,766	-	(640,766)	(640,766)	
Specialty Teachers	5.00	526,932	526,932	-	(526,932)		
Aides	-	-	-	-	-		
Therapists & Counselors	1.00	65,000	65,000	-	(65,000)	(65,000)	
Other	=	=	=	=	=	=	
TOTAL INSTRUCTIONAL	43.00	2,740,666	2,740,666	-	(2,740,666)	(2,740,666)	
NON-INSTRUCTIONAL PERSONNEL COSTS							
Nurse	-	-	-	-	-	-	
Librarian	-	-	-	-	-	-	
Custodian	-	-	-	-	-	-	
Security	-	-	-	-	-		
Other		=	=	=	=		
TOTAL NON-INSTRUCTIONAL	_	-	-	-	-		
SUBTOTAL PERSONNEL SERVICE COSTS	51.00	3,440,416	3,440,416	-	(3,440,416)	(3,440,416)	
PAYROLL TAXES AND BENEFITS							
Payroll Taxes		304,158	304,158	-	(304,158)		
Fringe / Employee Benefits		361,083	361,083	-	(361,083)		
Retirement / Pension		<u>103,212</u>	103,212	1	<u>(103,212)</u>		
TOTAL PAYROLL TAXES AND BENEFITS		768,453	768,453	-	(768,453)	(768,453)	
TOTAL PERSONNEL SERVICE COSTS	51.00	4,208,869	4,208,869	-	(4,208,869)	(4,208,869)	
CONTRACTED SERVICES			,				
Accounting / Audit		-	-	-	-	-	
		-	-	-	-	-	
Management Company Fee		943,964	943,964	-	(943,964)	(943,964)	
Nurse Services Food Service / School Lunch		-	-	-	-	-	
Payroll Services		37,879	37,879	-	(37,879)	(37,879)	
Special Ed Services		-	-	-	- (01,013)	-	
Titlement Services (i.e. Title I)		-	-	-	-	-	
Other Purchased / Professional / Consulting		19,121	19,121	-	(19,121)	(19,121)	
TOTAL CONTRACTED SERVICES		1,000,964	1,0,0,0,0,0,0,0,0,0,0,0,0,0,0,0,0,0,0,0			(1,000,964)	



868 001 133) nal et 056 - 959 066 - 800 041 909 416 976 440 536	Budget 7,426,868 7,609,001 (182,133) Total Year Revised Budget 200,056 - 200,056 - - 200,056 - - 200,056 - - 136,800 8,041 54,909 19,416 90,976 195,440 139,536	/ Operatin	7,426,868 (7,609,001) (182,133)	(182,133) ANCE Revised Budget vs. PY Budget (200,056) - (200,056) - (75,959) (88,066) - (136,800) (8,041) (54,909)	DESCRIPTION C
001 133) nal et 056 - 059 066 - 800 041 909 416 976 440	7,609,001 (182,133) Total Year Revised Budget 200,056 	Variance	(7,609,001) (182,133) VARL Original Budget vs. PY Budget - (200,056) - (200,056) - (75,959) (88,066) - (136,800) (8,041) (54,909)	7,426,868 (7,609,001) (182,133) ANCE Revised Budget vs. PY Budget - (200,056) - (200,056) - (75,959) (88,066) - (136,800) (8,041) (54,909)	DESCRIPTION C
001 133) nal et 056 - 059 066 - 800 041 909 416 976 440	7,609,001 (182,133) Total Year Revised Budget 200,056 	Variance	(7,609,001) (182,133) VARL Original Budget vs. PY Budget - (200,056) - (200,056) - (75,959) (88,066) - (136,800) (8,041) (54,909)	(7,609,001) (182,133) ANCE Revised Budget vs. PY Budget (200,056) - (75,959) (88,066) - (136,800) (8,041) (54,909)	DESCRIPTION O
133) nal et 056 - 959 066 - 800 041 909 416 976 440	7,609,001 (182,133) Total Year Revised Budget 200,056 	Variance	(7,609,001) (182,133) VARL Original Budget vs. PY Budget - (200,056) - (200,056) - (75,959) (88,066) - (136,800) (8,041) (54,909)	(7,609,001) (182,133) ANCE Revised Budget vs. PY Budget (200,056) - (75,959) (88,066) - (136,800) (8,041) (54,909)	DESCRIPTION O
133) nal et 056 - 959 066 - 800 041 909 416 976 440	(182,133) Total Year Revised Budget 200,056 	Variance	(182,133) VARI Original Budget vs. PY Budget (200,056) - (200,056)	(182,133) ANCE Revised Budget vs. PY Budget (200,056) (2	DESCRIPTION O
nal et 056 - 959 066 - 800 041 909 416 976 440	Total Year Revised Budget	Variance	VARI Original Budget vs. PY Budget (200,056) - (200,056) - (200,056) - (200,056) - (200,056) - (136,800) (8,041) (54,909)	ANCE Revised Budget vs. PY Budget (200,056) - (200,056) - (75,959) (88,066) - (136,800) (8,041) (54,909)	DESCRIPTION O
et - 0556 - 9559 0666 - 8000 0411 9099 9416 9776 440	Revised Budget 200,056 200,056 75,959 88,066 136,800 8,041 54,909 19,416 90,976 195,440		Original Budget vs. PY Budget (200,056) - (75,959) (88,066) - (136,800) (8,041) (54,909)	Revised Budget vs. PY Budget	DESCRIPTION O
et - 0556 - 9559 0666 - 8000 0411 9099 9416 9776 440	Budget 200,056 200,056 136,800 8,041 54,909 19,416 90,976 195,440		Budget vs. PY Budget (200,056) - (75,959) (88,066) - (136,800) (8,041) (54,909)	Budget vs. PY Budget (200,056) - (75,959) (88,066) - (136,800) (8,041) (54,909)	DESCRIPTION C
et - 0556 - 9559 0666 - 8000 0411 9099 9416 9776 440	Budget 200,056 200,056 136,800 8,041 54,909 19,416 90,976 195,440		Budget vs. PY Budget (200,056) - (75,959) (88,066) - (136,800) (8,041) (54,909)	Budget vs. PY Budget (200,056) - (75,959) (88,066) - (136,800) (8,041) (54,909)	DESCRIPTION O
- 959 066 - 800 041 909 416 976 440	- 75,959 88,066 - 136,800 8,041 54,909 19,416 90,976 195,440	- - - - - - - - - - - - - -	- (75,959) (88,066) - (136,800) (8,041) (54,909)	- (75,959) (88,066) - (136,800) (8,041) (54,909)	
- 959 066 - 800 041 909 416 976 440	- 75,959 88,066 - 136,800 8,041 54,909 19,416 90,976 195,440	- - - - - - - - - - - - - -	- (75,959) (88,066) - (136,800) (8,041) (54,909)	- (75,959) (88,066) - (136,800) (8,041) (54,909)	
- 959 066 - 800 041 909 416 976 440	- 75,959 88,066 - 136,800 8,041 54,909 19,416 90,976 195,440	- - - - - - - - - - - - - -	- (75,959) (88,066) - (136,800) (8,041) (54,909)	- (75,959) (88,066) - (136,800) (8,041) (54,909)	
- 959 066 - 800 041 909 416 976 440	- 75,959 88,066 - 136,800 8,041 54,909 19,416 90,976 195,440	- - - - - - - - - - -	- (75,959) (88,066) - (136,800) (8,041) (54,909)	- (75,959) (88,066) - (136,800) (8,041) (54,909)	
959 066 - 800 041 909 416 976 440	75,959 88,066 - 136,800 8,041 54,909 19,416 90,976 195,440		(75,959) (88,066) - (136,800) (8,041) (54,909)	(88,066) - (136,800) (8,041) (54,909)	
066 - 800 041 909 416 976 440	88,066 - 136,800 8,041 54,909 19,416 90,976 195,440		(88,066) (136,800) (8,041) (54,909)	(88,066) - (136,800) (8,041) (54,909)	
066 - 800 041 909 416 976 440	88,066 - 136,800 8,041 54,909 19,416 90,976 195,440		(88,066) (136,800) (8,041) (54,909)	(88,066) - (136,800) (8,041) (54,909)	
- 800 041 909 416 976 440	- 136,800 8,041 54,909 19,416 90,976 195,440		(136,800) (8,041) (54,909)	- (136,800) (8,041) (54,909)	
041 909 416 976 440	8,041 54,909 19,416 90,976 195,440		(8,041) (54,909)	(8,041) (54,909)	
909 416 976 440	54,909 19,416 90,976 195,440	-	(54,909)	(8,041) (54,909)	
416 976 440	19,416 90,976 195,440	-			
976 440	90,976 195,440		(19.416)	(40,440)	
440	195,440	-	(10,710)	(19,416)	
			(90,976)	(90,976)	
536	139,536	-	(195,440)	(195,440)	
		-	(139,536)	(139,536)	
425	32,425	-	(32,425)	(32,425)	
699	65,699	-	(65,699)	(65,699)	
785	364,785	-	(364,785)	(364,785)	
200	34,200	-	(34,200)	(34,200)	
-	-	-	-	-	
845	3,845	Ξ	<u>(3,845)</u>		
153	1,510,153	-	(1,510,153)	(1,510,153)	
272	40,272	-	(40,272)	(40,272)	
-	-	-	-	-	
-	-	-	-	-	
628	53,628	-	(53,628)	(53,628)	
-	-	-	-	-	
-	-	-	-	-	
-	-	-	-	-	
-	93,899	-	(93,899)	(93,899)	
899			(705 445)	(795.115)	
	795,115	-	(795,115)		
	795,115 -	-	(795,115)	-	
	795,115 - <u>7,609,001</u>		(795,115) - (7,609,001)	- (7,609,001)	
	<u>-</u> 3,899			3,899 93,899 - (93,899)	3,899 93,899 - (93,899) (93,899)

BURG

OF ASSUMPTIONS

		SUC	CESS AC	ADEMY CH	ARTER SC	HOOL - WILLIAMSBURG
	1	Budget	/ Operatin	ng Plan		
					2017-18	-
Total Revenue	7,426,868	7,426,868	-	7,426,868	7,426,868	
Total Expenses	7,609,001	7,609,001	-	(7,609,001)		
Net Income	(182,133)	(182,133)	-	(182,133)		
Actual Student Enrollment						
		Total Year		VARI	ANCE	
	T T			Original	Revised	
	Original	Revised		Budget vs.		DESCRIPTION OF AS
	Budget	Budget	Variance		PY Budget	
-						
-						
-						
ALL OTHER School Districts: (Weighted Avg)						
TOTAL ENROLLMENT						
REVENUE PER PUPIL						
EXPENSES PER PUPIL						



SUCCESS ACADEMY CHARTER SCHOOL - WILLIAMSBURG

DO NOT ENTER BALANCE SHEET TEMPLATE		ICE SHEET 017-18				
Balance sheet data should fort Success Academy Charter Sch	ools -NYC	Prior Year	Q1	Q2	Q3	Q4
should be entered on the tem Success Academy Charter Schoo		2016-17	As of 9/30	As of 12/31	As of 3/31	As of 6/30
ASSETS						
CURRENT ASSETS						
Cash and cash equivalents		-	-	-	-	-
Grants and contracts receivable		-	-	-	-	-
Accounts receivables		-	-	-	-	-
Prepaid Expenses		-	-	-	-	-
Contributions and other receivables		-	=	-	-	-
TOTAL C	URRENT ASSETS	-	-	-	-	-
PROPERTY, BUILDING AND EQUIPMENT, net		-	-	-	-	-
			<u> </u>	-	-	
OTHER ASSETS					<u> </u>	
TOTAL A	SSETS	-		-	-	-
LIABILITIES AND NET	ASSETS					
CURRENT LIABILITIES						
Accounts payable and accrued expenses			_	_		
Accrued payroll and benefits						
Deferred Revenue						
Current maturities of long-term debt			_			
Short Term Debt - Bonds, Notes Payable		<u> </u>	-			
Other			-	-	_	=
	URRENT LIABILITIES	-	-	-	-	-
LONG-TERM DEBT and NOTES PAYABLE, net	current maturities		=	=	=	
TOTAL L	IABILITIES	:	=	Ξ	Ξ	Ξ
NET ASSETS						
Unrestricted		-	-	-	-	-
Temporarily restricted		=	=	=	=	=
TOTAL N	ET ASSETS	Ξ	=	=	=	=
TOTAL L	ABILITIES AND NET ASSETS	-	-	-	-	-

							udget / Ope 2017	
							201/	-18
Total Revenue			1,856,717	-		1,856,717	-	-
Total Expenses			1,902,250	-	-	1,902,250	-	-
Net Income			(45,533)	-		(45,533)	-	-
Actual Student Enrollment			433	-	-	433	-	-
		1st	Quarter - 7/1 -	9/30	2nd C	Quarter - 10/1 -	12/31	3rd
*NOTE: Enrollment, Revenue and Expediture Data IN the 'Total Analysis' Section is Based on LAST ACTUAL Quarter Cor								
		0 at 1 a	Current	Manianaa	A	Current	Variance	6 at
		Actual	Budget	Variance	Actual	Budget	Variance	Actual
REVENUE REVENUES FROM STATE SOURCES								
Per Pupil Revenue	CY Per Pupil Rate							
NYC CHANCELLOR'S OFFICE	14,527		1,573,274	-		1,573,274	-	
-	-		-	-		-	-	
-	-		-	-		-	-	
-	-		-	-		-	-	
-	-		-	-		-	-	
-	-		-	-		-	-	
-	-		-	-		-	-	
-	-		-	-		-	-	
-	-		-	-		-	-	
-	-		-	-		-	-	
-	-		-	-		-	-	
-	-		-	-		-	-	
-	-		-	-		-	-	
-	-		-	-		-	-	
-	-		-	-		-	-	
ALL OTHER School Districts: (Count = 0)	-		-	-		-	-	
TOTAL Per Pupil Revenue (Weighted Average Per Pupil Funding)	14,527	-	1,573,274	-	-	1,573,274	-	
Special Education Revenue			172,574	-		172,574	-	
Grants								
Stimulus			-	-		-	-	
DYCD (Department of Youth and Community Development)			-	-		-	-	
Other			37,364	-		37,364	-	
NYC DoE Rental Assistance			-	-		-	-	
Other				=		=	=	
TOTAL REVENUE FROM STATE SOURCES		-	1,783,211	-	-	1,783,211	-	-
REVENUE FROM FEDERAL FUNDING								
IDEA Special Needs			6,516	-		6,516	-	
Title I			35,910	-		35,910	-	
Title Funding - Other			2,075	-		2,075	-	
School Food Service (Free Lunch)				-		-	-	
Grants								
Charter School Program (CSP) Planning & Implementation			-	-		-	-	

Charter School Program (CSP) Planning & Implementation Other

		-	-	-	-	
Par		-	-	-	-	
i ay	C 22 01 00					

SUCCESS ACADEMY CHARTER SCHOOL

SUCCESS ACADEMY CHARTER SCHOOL

Budget / Operating Pla

						<u> </u>	<u> </u>
						201	7-18
Total Revenue	-	1,856,717	-	-	1,856,717	-	-
Total Expenses	-	1,902,250	-	-	1,902,250	-	-
Net Income	-	(45,533)	-	-	(45,533)	-	-
Actual Student Enrollment	-	433	-	-	433	-	-

*NOTE: Enrollment, Revenue and Expediture Data IN the 'Total and Variance Analysis' Section is Based on LAST ACTUAL Quarter Completed	1st Quarter - 7/1 - 9/30			2nd Q	3rd C		
	1	Current			Current		
	Actual	Budget	Variance	Actual	Budget	Variance	Actual
Other		_	_		_	=	
TOTAL REVENUE FROM FEDERAL SOURCES	-	44,501	-	-	44,501	-	-
LOCAL and OTHER REVENUE							
Contributions and Donations		-	-		-	-	
Fundraising		-	-		-	-	
Erate Reimbursement		10,967	-		10,967	-	
Earnings on Investments		-	-		-	-	
Interest Income		-	-		-	-	
Food Service (Income from meals)		-	-		-	-	
Text Book		-	-		-	-	
OTHER		18,037	_		18,037	-	
TOTAL REVENUE FROM LOCAL and OTHER SOURCES	-	29,005	-	-	29,005	-	-
TOTAL REVENUE		1,856,717	=	_	1,856,717	=	

					SUCCES	S ACADEN	IY CHARTE	R SCHOO
						E	udget / Ope	erating Pla
							2017	′-18
Total Revenue		-	1,856,717	-	-	1,856,717	-	-
Total Expenses		-	1,902,250	-	-	1,902,250	-	-
Net Income			(45,533)	-	-	(45,533)	-	-
Actual Student Enrollment		-	433	-	-	433	-	-
		1st	Quarter - 7/1 -	9/30	2nd C	uarter - 10/1 -	12/31	3rd (
*NOTE: Enrollment, Revenue and Expediture Data IN th Analysis' Section is Based on LAST ACTUAL Qua			Current					
		Actual	Budget	Variance	Actual	Budget	Variance	Actual
EXPENSES	Quarter 0							
ADMINISTRATIVE STAFF PERSONNEL COSTS	No. of Positions							
Executive Management	-		-	-		-	-	
Instructional Management	-		73,688	-		73,688	-	
Deans, Directors & Coordinators	-		35,000	-		35,000	-	
CFO / Director of Finance			-	-		-	-	
Operation / Business Manager	-		66,250	-		66,250	-	
Administrative Staff	<u> </u>		<u> </u>			=	=	
TOTAL ADMINISTRATIVE STAFF	-	-	174,938	-	-	174,938	-	-
INSTRUCTIONAL PERSONNEL COSTS								
Teachers - Regular	_		205,632	-		205,632	-	
Teachers - SPED	_		171,360	-		171,360	-	
Substitute Teachers	_		-	-		-	-	
Teaching Assistants	-		160,191	-		160,191	-	
Specialty Teachers	_		131,733	-		131,733	-	
Aides	-		-	-		-	-	
Therapists & Counselors	-		16,250	-		16,250	-	
Other			=	=		=	=	
TOTAL INSTRUCTIONAL	-	-	685,166	-	-	685,166	-	-
NON-INSTRUCTIONAL PERSONNEL COSTS		_	_					
Nurse	-		-	-		-	-	<u> </u>
Librarian			-	-		-	-	
Custodian	-		-	-		-	-	
Security	-		-	-		-	-	
Other				=		-	<u> </u>	
TOTAL NON-INSTRUCTIONAL	-	-	-	-	-	-	-	-
SUBTOTAL PERSONNEL SERVICE COSTS	-	-	860,104	-	-	860,104	-	-
PAYROLL TAXES AND BENEFITS								
Payroll Taxes			76,039	-		76,039	-	
Fringe / Employee Benefits			90,271	-		90,271	-	
Retirement / Pension			25,803	-		25,803	-	
TOTAL PAYROLL TAXES AND BENEFITS		-	192,113	-	-	192,113	-	-
TOTAL PERSONNEL SERVICE COSTS	_	-	1,052,217	_	-	1,052,217	-	-
I UTAL PERSONNEL SERVICE CUSTS	Pa	ge 24 of 50	1,032,217	-		1,032,217	-	

			S		CADEMY	HARTER S	сноо
					Budg	get / Operati	ing Pla
						2017-18	
Total Revenue	-	1,856,717	-	- 1	,856,717	-	-
Total Expenses		1,902,250	-	- 1	,902,250	-	-
Net Income		(45,533)	-	-	(45,533)	-	-
Actual Student Enrollment	-	433	-	-	433	-	-
	1et Ou	arter - 7/1 - 9/30		2nd Quar	er - 10/1 - 12/3	84	3rd C

*NOTE: Enrollment, Revenue and Expediture Data IN the 'Total and Variance Analysis' Section is Based on LAST ACTUAL Quarter Completed	1st (Quarter - 7/1 -	9/30	2nd Q	3rd		
·······		Current			Current		
	Actual	Budget	Variance	Actual	Budget	Variance	Actual
CONTRACTED SERVICES	-						
Accounting / Audit		-	-		-	-	
Legal		-	-		-	-	
Management Company Fee		235,991	-		235,991	-	
Nurse Services		-	-		-	-	
Food Service / School Lunch		-	-		-	-	
Payroll Services		9,470	-		9,470	-	
Special Ed Services		-	-		-	-	
Titlement Services (i.e. Title I)		-	-		-	-	
Other Purchased / Professional / Consulting		4,780	_		<u>4,780</u>	=	
TOTAL CONTRACTED SERVICES	-	250,241	-	-	250,241	-	-

SUCCESS ACADEMY CHARTER SCHOOL **Budget / Operating Plan** 2017-18 Total Revenue 1,856,717 1,856,717 -Total Expenses 1,902,250 1,902,250 Net Income (45, 533)(45, 533)-Actual Student Enrollment 433 433 1st Quarter - 7/1 - 9/30 2nd Quarter - 10/1 - 12/31 3rd C *NOTE: Enrollment, Revenue and Expediture Data IN the 'Total and Variance Analysis' Section is Based on LAST ACTUAL Quarter Completed Current Current Actual Budget Variance Actual Budaet Variance Actual SCHOOL OPERATIONS Board Expenses _ _ -50,014 50,014 Classroom / Teaching Supplies & Materials _ -Special Ed Supplies & Materials _ _ _ _ Textbooks / Workbooks _ _ _ _ 18,990 18,990 Supplies & Materials other _ -Equipment / Furniture 22.016 22.016 _ _ Telephone _ _ _ _ 34,200 Technology 34,200 _ _ Student Testing & Assessment 2,010 2,010 --Field Trips 13,727 13,727 _ -Transportation (student) 4.854 4,854 _ _ 22,744 22,744 Student Services - other _ -Office Expense 48.860 _ 48.860 -34,884 34,884 Staff Development _ -8,106 8,106 Staff Recruitment -_ Student Recruitment / Marketing 16,425 16,425 _ _ School Meals / Lunch 91,196 91,196 _ -8,550 Travel (Staff) 8,550 _ _ Fundraising _ _ _ 961 961 Other _ 377,538 377,538 TOTAL SCHOOL OPERATIONS _ _ _ **FACILITY OPERATION & MAINTENANCE** 10,068 10,068 Insurance _ _ Janitorial _ _ _ _ Building and Land Rent / Lease / Facility Finance Interest _ _ _ 13,407 13,407 Repairs & Maintenance _ _ Equipment / Furniture _ _ _ -Security _ _ _ -Utilities _ TOTAL FACILITY OPERATION & MAINTENANCE 23,475 23,475 _ --**DEPRECIATION & AMORTIZATION** 198,779 198,779 _ _ **RESERVES / CONTINGENCY** _ _ --1,902,250 1,902,250 _ -

Page 26 of 50

TOTAL EXPENSES

			S	UCCESS	ACADEMY (CHARTER SO	CHOOL
					Budg	get / Operatii	ng Pla
						2017-18	
Total Revenue	-	1,856,717	-	-	1,856,717	-	-
Total Expenses	· · ·	1,902,250	-	-	1,902,250	-	-
Net Income	· · ·	(45,533)	-	-	(45,533)	-	-
Actual Student Enrollment		433	-	-	433	-	-
	1st Q	uarter - 7/1 - 9/30		2nd Qu	arter - 10/1 - 12/3	31	3rd C

			0,00	2114 4			
*NOTE: Enrollment, Revenue and Expediture Data IN the 'Total and Variance Analysis' Section is Based on LAST ACTUAL Quarter Completed							
		Current			Current		
	Actual	Budget	Variance	Actual	Budget	Variance	Actual
NET INCOME	=	<u>(45,533)</u>	=	<u>-</u>	<u>(45,533)</u>	<u>-</u>	=

				SUCCES		1. 1. 1. 1. 1. 1. 1. 1. 1. 1. 1. 1. 1. 1	-
						2017	
Total Revenue	- 1,856,717 -			- 1,856,717 -			-
Total Expenses		- 1,902,250 -			- 1,902,250 -		
Net Income		- (45,533) -			- (45,533) -		
Actual Student Enrollment		- 433 -			- 433 -		
							3rd
*NOTE: Enrollment, Revenue and Expediture Data IN the 'Total and Variance Analysis' Section is Based on LAST ACTUAL Quarter Completed		1st Quarter - 7/1 - 9/30 Current			2nd Quarter - 10/1 - 12/31 Current		
	Actual	Budget	Variance	Actual	Budget	Variance	Actual
ENROLLMENT - *School Districts Are Linked To Above Entries*							
NYC CHANCELLOR'S OFFICE	-	433	-	-	433	-	-
-	-	-	-	-	-	-	-
-	-	-	-	-	-	-	-
-	-	-	-	-	-	-	-
-	-	-	-	-	-	-	-
-		-	-	-	-	-	-
-	-	-	-	-	-	-	-
-	-	-	-	-	-	-	-
-	-	-	-		-	-	
-	-	-	-	-	-	-	
-	-	-	-	-	-	-	-
-	-	-	-	-	-	-	-
-	-	-	-	-	-	-	-
-	-	-	-	-	-	-	-
ALL OTHER School Districts: (Count = 0)	-	-	-	-	-	-	-
TOTAL ENROLLMENT	:	<u>433</u>	<u>-</u>	-	<u>433</u>	<u>-</u>	
REVENUE PER PUPIL	<u> </u>	<u>4,286</u>	<u>-</u>	<u>-</u>	<u>4,286</u>	<u>-</u>	<u>=</u>
EXPENSES PER PUPIL	-	4,391	_	_	4,391	_	

		L - WILLIAN	ISBURG			
		n				
otal Revenue		1,856,717			4 956 747	
			-	-	1,856,717	
fotal Expenses		1,902,250	-	-	1,902,250	
let Income Actual Student Enrollment		(45,533) 433	-	-	(45,533) 433	
		455	-	-	400	
		Quarter - 1/1 -	3/31	4th	Quarter - 4/1 -	6/30
*NOTE: Enrollment, Revenue and Expediture Data IN the 'Total						
Analysis' Section is Based on LAST ACTUAL Quarter Co	mpleted	Current			Current	
			Variance	Actual		Variance
		Budget	Valiance	Actual	Budget	Variance
REVENUES FROM STATE SOURCES Per Pupil Revenue	CY Per Pupil Rate					
NYC CHANCELLOR'S OFFICE	14,527	1,573,274	-		1,573,274	
-	-	-	-		-	
-	-	-	-		-	
-	-	-	-		-	
-	-	-	-		-	
-	-	-	-		-	
-	-	-	-		-	
-	-	-	-		-	
-	-	-			-	
-	-	-	-		-	
-		-			-	
-	_	_	-		-	
-	-	-	-		-	
-	-	-	-		-	
ALL OTHER School Districts: (Count = 0)	-	-	-		-	
TOTAL Per Pupil Revenue (Weighted Average Per Pupil Funding)) 14,527	1,573,274	-	-	1,573,274	
Special Education Revenue		172,574	-		172,574	
Grants						
Stimulus		-			-	
DYCD (Department of Youth and Community Development)		-	-		-	
Other NYC DoE Rental Assistance		37,364	-		37,364	
Other		_	-		_	
TOTAL REVENUE FROM STATE SOURCES		1,783,211	-	-	1,783,211	
		1,100,211			1,100,211	
REVENUE FROM FEDERAL FUNDING						
IDEA Special Needs		6,516	-		6,516	
Title I Title Funding Other		35,910	-		35,910	
Title Funding - Other School Food Service (Free Lunch)		2,075	-		2,075	
Grants			-		_	
Charter School Program (CSP) Planning & Implementation		-	-		-	
Other	_		-		-	
	Page 29 of 50					

	L - WILLIAN	ISBURG					
	n						
Fotal Revenue	1,856,717	-	-	1,856,717			
Fotal Expenses	1,902,250	-	-				
Net Income	(45,533)	-	-	- 1,902,250 - (45,533)			
Actual Student Enrollment	433	-	-	433			
*NOTE: Enrollment, Revenue and Expediture Data IN the 'Total and Variance	Quarter - 1/1 -	3/31	4th Quarter - 4/1 - 6/30				
Analysis' Section is Based on LAST ACTUAL Quarter Completed	Current			Current			
	Budget	Variance	Actual	Budget	Variance		
Other	Ξ	=		=			
TOTAL REVENUE FROM FEDERAL SOURCES	44,501	-	-	44,501			
LOCAL and OTHER REVENUE							
Contributions and Donations	-	-		-			
Fundraising	-	-		-			
Erate Reimbursement	10,967	-		10,967			
Earnings on Investments	-	-		-			
Interest Income	-	-		-			
Food Service (Income from meals)	-	-		-			
Text Book	-	-		-			
OTHER	18,037	=		<u>18,037</u>			
TOTAL REVENUE FROM LOCAL and OTHER SOURCES	29,005	-	-	29,005			
OTAL REVENUE	1,856,717	-	-	1,856,717			

		L - WILLIAN	ISBURG					
		n						
nue		1,856,717	-	- 1,856,717				
nses		1,902,250	-	- 1,902,250				
		(45,533)	-	-	(45,533)			
dent Enrollment		433	-	-	433			
		Quarter - 1/1 -	3/31	4th Quarter - 4/1 - 6/30				
Enrollment, Revenue and Expediture Data IN the 'T	otal and Variance							
nalysis' Section is Based on LAST ACTUAL Quarter			I					
		Current	I		Current			
		Budget	Variance	Actual	Budget	Variance		
3	Quarter 0							
TRATIVE STAFF PERSONNEL COSTS	No. of Positions							
tive Management	-	-	-		-			
tional Management	-	73,688	-		73,688			
, Directors & Coordinators	-	35,000	-		35,000			
Director of Finance	-	-	-		-			
tion / Business Manager	-	66,250	-		66,250			
istrative Staff	<u> </u>	=	=		=			
DMINISTRATIVE STAFF	-	174,938	-	-	174,938			
CTIONAL PERSONNEL COSTS								
ers - Regular	_	205,632	-		205,632			
ers - SPED		171,360	-		171,360			
tute Teachers	_	-	-		-			
ing Assistants	_	160,191	-		160,191			
lty Teachers	-	131,733	-		131,733			
	-	-	-		-			
bists & Counselors	-	16,250	-		16,250			
	Ξ	-	:		-			
NSTRUCTIONAL	-	685,166	-	-	685,166			
TRUCTIONAL PERSONNEL COSTS	_	-	-		-			
an	-	-	-		-			
lian			-					
ty	_	_	-		-			
9		_	-					
ION-INSTRUCTIONAL			-	-	-			
	-	860,104	-		860,104			
		000,104	-	-	000,104			
L TAXES AND BENEFITS								
Taxes		76,039	-		76,039			
/ Employee Benefits		90,271	-		90,271			
ment / Pension		<u>25,803</u>	=		<u>25,803</u>			
AYROLL TAXES AND BENEFITS		192,113	-	-	192,113			
PERSONNEL SERVICE COSTS	_	1 052 217	-	-	1 052 217			
PERSONNEL SERVICE COSTS	- Page 31 of 50	1,052,217	-		-	- 1,052,217		

	L - WILLIAN	ISBURG					
	n						
Total Revenue	1,856,717	-	- 1,856,71				
Total Expenses	1,902,250	-	-	1,902,250			
Net Income	(45,533)	-	-	(45,533)			
Actual Student Enrollment	433	-	-	433			
	Quarter - 1/1 -	3/31	4th Quarter - 4/1 - 6/30				
*NOTE: Enrollment, Revenue and Expediture Data IN the 'Total and Variance Analysis' Section is Based on LAST ACTUAL Quarter Completed	L - WILLIAMSBURG n ^{Current} Budget Variance		Current				
CONTRACTED SERVICES							
Accounting / Audit	-	-		-			
Legal	-	-		-			
Management Company Fee	235,991	-		235,991			
Nurse Services	-	-		-			
Food Service / School Lunch	-	-		-			
Payroll Services	9,470	-		9,470			
Special Ed Services	-	-		-			
Titlement Services (i.e. Title I)	-	-		-			
Other Purchased / Professional / Consulting	4,780	Ξ		4,780			
TOTAL CONTRACTED SERVICES	250,241	-	-	250,241			

	L - WILLIAN	MSBURG					
	n						
Fotal Revenue	1,856,717	-	-	1,856,717			
Fotal Expenses	1,902,250	-	-	1,902,250			
Net Income	(45,533)	-	-	(45,533)			
Actual Student Enrollment	433	-	-	433			
	Quarter - 1/1 -	3/31	4th C	Quarter - 4/1 -	6/30		
*NOTE: Enrollment, Revenue and Expediture Data IN the 'Total and Variance Analysis' Section is Based on LAST ACTUAL Quarter Completed							
	Current Budget	Variance	Current Actual Budget Variand				
SCHOOL OPERATIONS							
Board Expenses		-		-			
Classroom / Teaching Supplies & Materials	50,014	-		50.014			
Special Ed Supplies & Materials		-					
Textbooks / Workbooks		-		-			
Supplies & Materials other	18,990	-		18,990			
Equipment / Furniture	22,016	-		22,016			
Telephone		-					
Technology	34,200	-		34,200			
Student Testing & Assessment	2,010	-		2,010			
Field Trips	13,727	-		13,727			
Transportation (student)	4,854	-		4,854			
Student Services - other	22,744	-		22,744			
Office Expense	48,860	-		48,860			
Staff Development	34,884	-		34,884			
Staff Recruitment	8,106	-		8,106			
Student Recruitment / Marketing	16,425	-		16,425			
School Meals / Lunch	91,196	-		91,196			
Travel (Staff)	8,550	-		8,550			
Fundraising	-	-		-			
Other	961	Ξ		961			
TOTAL SCHOOL OPERATIONS	377,538	-	-	377,538			
FACILITY OPERATION & MAINTENANCE							
Insurance	10,068	-		10,068			
Janitorial	-	-		-			
Building and Land Rent / Lease / Facility Finance Interest	-	-		-			
Repairs & Maintenance	13,407	-		13,407			
Equipment / Furniture Security	-	-		-			
Utilities	-	Ξ		_			
TOTAL FACILITY OPERATION & MAINTENANCE	23,475	-	-	23,475			
DEPRECIATION & AMORTIZATION	198,779	-		198,779			
RESERVES / CONTINGENCY	-	-		-			
TOTAL EXPENSES	1,902,250	-	-	1,902,250			

	L - WILLIAMSBU	JRG			
	b - WILLIAMSBU	JRG			
	n				
Total Revenue	1,856,717	-	-	1,856,717	-
Total Expenses	1,902,250	-	-	1,902,250	-
Net Income	(45,533)	-	-	(45,533)	-
Actual Student Enrollment	433	-	-	433	-
	Quarter - 1/1 - 3/31		4th C	Quarter - 4/1 - 0	6/30
*NOTE: Enrollment, Revenue and Expediture Data IN the 'Total and Variance Analysis' Section is Based on LAST ACTUAL Quarter Completed	Quarter - 1/1 - 3/31				
	Current			Current	
	Budget Var	iance	Actual	Budget	Variance
NET INCOME	(45,533)	-	-	(45,533)	=

	la - WILLIAN	ISBURG							
	n								
Total Revenue	1,856,717	-	- 1,856,717						
Total Expenses	1,902,250	-	- 1,902,250						
Net Income	(45,533)	-	- (45,533)						
Actual Student Enrollment	433	-	-	433					
	Quarter - 1/1 - 3/31								
	Quarter - 1/1 -	3/31	4th C	Quarter - 4/1 -	6/30				
*NOTE: Enrollment, Revenue and Expediture Data IN the 'Total and Variance Analysis' Section is Based on LAST ACTUAL Quarter Completed	Current Budget	Variance	Actual	Current Budget	Variance				
	Duuget	Variance	Actual	Duuget	Variance				
ENROLLMENT - *School Districts Are Linked To Above Entries* NYC CHANCELLOR'S OFFICE	433			433					
-	433	-	-	433					
-		-	-						
-		-	-	-					
-	-	-	-	-					
-	-	-	-	-					
-	-	-	-	-					
-	-	-	-	-					
-	-	-	-	-					
-		-	-	-					
-		-	-	-					
		-	-						
-	-	-	-	-					
-	-	-	-	-					
ALL OTHER School Districts: (Count = 0)	-	-	-	-					
TOTAL ENROLLMENT	<u>433</u>	<u>-</u>	<u>-</u>	<u>433</u>					
REVENUE PER PUPIL	<u>4,286</u>	<u>-</u>	<u>-</u>	<u>4,286</u>					
EXPENSES PER PUPIL	4,391	_	_	4,391					

	1		7	SUCCESS /				
					Bud	get / Opera	ting Plan	
							8	
	- '	-	-	- 7,426,868	(7,426,868)	- '	· ·	- 7,426,
	- '		-	- 7,609,001	7,609,001	- '		- 7,609,
	- '		-	(182,133)) 182,133	- '	- [- (182,
	'		-		<u> </u>	-	·	-
		Current	Actual					SIS
				Current		-		Origir
pleteu		-	Current					Budget
	Actual	Quarter)	Budget		Budget TY	Quarter)	Budget	
· · · ·								
CY Per Pupil Rate								
14,527	- '	-	-	- 6,293,096	(6,293,096)	- '	· ·	- 6,293,
-	- '	-	-				·	-
-	-	-	-			-		-
-	_ /	-	-			-	-	-
-	_ !	-	-		- /	-		-
-	'	-	-		/	-		-
-		-	-			- '		-
-	-	-	-			-		-
-	-	-	-			-		-
-	- /	-				- '		-
-	- /	-	-			-		-
-	-)	-	-		- "	-		-
	- /				- "			-
-	-	-	-			-		-
	- ,	-						·
	- ,							- 6 202
14,521								- 6,293, - 690,
	·'	<u> </u>	<u> </u>	030,200	(090,200)	·	1	000,
	-	-	-			-	-	
	-	-	_				-	
	-	-	-	- 149.454	(149,454)	.t	1	- 149,
	-	-	-			·	1	-
	-					f	1	_
1	-	-) -	1	- 7,132,
,		·1				<u> </u>		
		T	T	26.064	(26.064)		1	- 26,
								- 26, - 143,
							+	0
		-			(0,000)			- 8 -
			<u> </u>			·	1	<u> </u>
		-	-			-	1	-
	·	-	-			()	+	·
n	14,527 - - - - - - - - - - - - - - - - - - -	Actual CY Per Pupil Rate 14,527 -	Budget (Current Actual Budget (Current Quarter) 14,527 - - - <tr tr=""> - -<td>Image: Second state sta</td><td>Image: Second system Image: Se</td><td>Budy - - 7,426,868 (7,426,868) 7,609,001 7,609,001 7,609,001 7,609,001 182,133 and Variance - - - (182,133) 182,133 Actual Gurrent Actual Current Budget Current Actual 14,527 - - 6,293,096 (6,293,096) (6,293,096) 14,527 - - - - - - - - - - - - - - - - - - -</td><td>Budget / Opera 2017-1: - - 7,426,868 (7,426,868) - - - 7,609,001 7,609,001 7,609,001 7,609,001 - - - (182,133) 182,133 - - and Variance npleted Budget Current Actual Vs. Current Budget Current Budget Current Budget Current Budget - - - Current Budget Current Budget -</td><td>. . 7,69,001 (182,133) 7,699,001 (182,133) . . and Variance npleted Budget Current Budget Actual (Current Quarter) Current Budget Current Current Budget Actual vs. Budget Original Vs. Quarter) Actual Budget CY Per Pupil Rate - - - 6,293,096 (6,293,096) - - - - - - - - - - - -</td></tr>	Image: Second state sta	Image: Second system Image: Se	Budy - - 7,426,868 (7,426,868) 7,609,001 7,609,001 7,609,001 7,609,001 182,133 and Variance - - - (182,133) 182,133 Actual Gurrent Actual Current Budget Current Actual 14,527 - - 6,293,096 (6,293,096) (6,293,096) 14,527 - - - - - - - - - - - - - - - - - - -	Budget / Opera 2017-1: - - 7,426,868 (7,426,868) - - - 7,609,001 7,609,001 7,609,001 7,609,001 - - - (182,133) 182,133 - - and Variance npleted Budget Current Actual Vs. Current Budget Current Budget Current Budget Current Budget - - - Current Budget Current Budget -	. . 7,69,001 (182,133) 7,699,001 (182,133) . . and Variance npleted Budget Current Budget Actual (Current Quarter) Current Budget Current Current Budget Actual vs. Budget Original Vs. Quarter) Actual Budget CY Per Pupil Rate - - - 6,293,096 (6,293,096) - - - - - - - - - - - -
Image: Second state sta	Image: Second system Image: Se	Budy - - 7,426,868 (7,426,868) 7,609,001 7,609,001 7,609,001 7,609,001 182,133 and Variance - - - (182,133) 182,133 Actual Gurrent Actual Current Budget Current Actual 14,527 - - 6,293,096 (6,293,096) (6,293,096) 14,527 - - - - - - - - - - - - - - - - - - -	Budget / Opera 2017-1: - - 7,426,868 (7,426,868) - - - 7,609,001 7,609,001 7,609,001 7,609,001 - - - (182,133) 182,133 - - and Variance npleted Budget Current Actual Vs. Current Budget Current Budget Current Budget Current Budget - - - Current Budget Current Budget -	. . 7,69,001 (182,133) 7,699,001 (182,133) . . and Variance npleted Budget Current Budget Actual (Current Quarter) Current Budget Current Current Budget Actual vs. Budget Original Vs. Quarter) Actual Budget CY Per Pupil Rate - - - 6,293,096 (6,293,096) - - - - - - - - - - - -				

				SUCCESS		CHARTER	SCHOOL -	WILLIA
	-				Bud	get / Opera	ting Plan	
						2017-1	8	
Total Revenue	-	-		7,426,868	(7,426,868)	-	-	7,426,
Total Expenses	-	-		7,609,001	7,609,001	-	-	7,609,
Net Income		-		(182,133)	182,133	-	-	(182,
Actual Student Enrollment	-	-	-			-	-	

					TOTALS AND VARIANCE ANALYSIS				
*NOTE: Enrollment, Revenue and Expediture Data IN the 'Total and Variance Analysis' Section is Based on LAST ACTUAL Quarter Completed	Actual	Current Budget (Current Quarter)	Actual vs. Current Budget	Current Budget - TY	Actual vs. Current Budget TY	Original Budget (Current Quarter)	Actual vs. Original Budget	Origi Budget	
Other	<u>:</u>	-	_	_	_	-	-	-	
TOTAL REVENUE FROM FEDERAL SOURCES	-	-	-	178,004	(178,004)	-	-	- 178	
LOCAL and OTHER REVENUE									
Contributions and Donations	-	-	-	-	-	-	-	-	
Fundraising	-	-	-	-	-	-	-	-	
Erate Reimbursement	-	-	-	43,869	(43,869)	-	-	- 43	
Earnings on Investments	-	-	-	-	-	-	-	-	
Interest Income	-	-	-	-	-	-	-	-	
Food Service (Income from meals)	-	-	-	-	-	-	-	-	
Text Book	-	-	-	-	-	-	-	-	
OTHER	<u> </u>	_	_		(72,150)	<u> </u>	-		
TOTAL REVENUE FROM LOCAL and OTHER SOURCES	-	-	-	110.010	(116,018)	-		- 116	
							1		
TOTAL REVENUE		=	=	7,426,868	<u>(7,426,868)</u>			<u>7,426</u>	

				SUCCESS A	ACADEMY (CHARTER	SCHOOL -	WILLIA
	-				Budg	get / Opera	ting Plan	
						2017-18	}	
Total Revenue	-	-	-	7,426,868	(7,426,868)	-	-	7,426,8
Total Expenses	-	-	-	7,609,001	7,609,001	-	-	7,609,0
Net Income	-	-	-	(182,133)	182,133	-	-	(182,
Actual Student Enrollment	-	-	-			-	-	

						TOTALS	SAND VARIAN	CE ANALYS	18
*NOTE: Enrollment, Revenue and Expediture Data IN the 'T Analysis' Section is Based on LAST ACTUAL Quarte		Actual	Current Budget (Current Quarter)	Actual vs. Current Budget	Current Budget - TY	Actual vs. Current Budget TY	Original Budget (Current Quarter)	Actual vs. Original Budget	Oriç Budge
(PENSES	Quarter 0								
ADMINISTRATIVE STAFF PERSONNEL COSTS	No. of Positions								
Executive Management	-	-	-	-			-	-	
Instructional Management	-	-	-	-	201,100				- 2
Deans, Directors & Coordinators	-	-	-	-	40,000	140,000	-	-	- 1
CFO / Director of Finance	-	-	-	-			-	-	
Operation / Business Manager	-	-	-	-	265,000	265,000	-	-	- 2
Administrative Staff	<u> </u>	-	-	_			-	=	-
TOTAL ADMINISTRATIVE STAFF	-	-	-	-		699,750	-	-	
INSTRUCTIONAL PERSONNEL COSTS									
Teachers - Regular	-	-	-	-	022,020		-	-	
Teachers - SPED	-	-	-	-	685,440	685,440	-	-	- 6
Substitute Teachers	-	-	-	-			-	-	
Teaching Assistants	-	-	-	-	0.0,.00		-	-	
Specialty Teachers	-	_	-	-	526,932	526,932	-		- (
Aides	-	-	-	-			-	-	·
Therapists & Counselors	-	-	-	-	65,000	65,000	-	-	-
Other	_	<u> </u>	=		: <u> </u>			=	<u>-</u> T
TOTAL INSTRUCTIONAL		-	-	-		2,740,666	-	-	
NON-INSTRUCTIONAL PERSONNEL COSTS									
Nurse	-	-	-	-		/	-	-	-
Librarian	-	-	-	-	· _		-	-	-
Custodian	-		-	-		/	-	-	·
Security	-	-	-	-		-	-	-	·
Other	<u>-</u>	_	<u> </u>	_	: _	1 = "	=	=	:
TOTAL NON-INSTRUCTIONAL		_	-	-			-	-	
SUBTOTAL PERSONNEL SERVICE COSTS	-	-	-	-	3,440,416	3,440,416	-	-	- 3,
PAYROLL TAXES AND BENEFITS									
Payroll Taxes		-	-	-		304,158	-	-	-
Fringe / Employee Benefits		-	-	-	361,083	361,083		-	-
Retirement / Pension		-		í <u> </u>	103,212	103,212		=	-
TOTAL PAYROLL TAXES AND BENEFITS		-	-	-			-		-
TOTAL PERSONNEL SERVICE COSTS	_		_	_	4,208,869	4,208,869	-	_	- 4

				SUCCESS A	ACADEMY (CHARTER	SCHOOL -	WILLIA
	_				Bud	get / Opera	ting Plan	
						2017-18	3	
Total Revenue	-	-	-	7,426,868	(7,426,868)	-	-	7,426,
Total Expenses	-	-	-	7,609,001	7,609,001	-	-	7,609,
Net Income	-	-	-	(182,133)	182,133	-	-	(182,
Actual Student Enrollment	-	-	-			-	-	
					TOTALS	AND VARIAN		sis
*NOTE: Enrollment, Revenue and Expediture Data IN the 'Total and Variance		Current	Actual		Actual	Original	Actual	
Analysis' Section is Based on LAST ACTUAL Quarter Completed		Budget	vs.	Current	VS.	Budget	VS.	Origir
		(Current	Current	Budget - TY	Current	(Current	Original	Budget
	Actual	Quarter)	Budget		Budget TY	Quarter)	Budget	
CONTRACTED SERVICES	-		-					
Accounting / Audit								
	-	-	-	-	-	-	-	
Legal	-	-	-	-	-	-	-	

-

-

-

-

-

-

2

-

Management Company Fee

Food Service / School Lunch

Titlement Services (i.e. Title I)

TOTAL CONTRACTED SERVICES

Other Purchased / Professional / Consulting

Nurse Services

Payroll Services

Special Ed Services

943,964

37,879

19,121

1,000,964

-

-

-

-

-

-

-

-

-

2

-

-

-

-

-

-

-

2

-

943,964

37,879

19,121

1,000,964

-

-

-

-

-

-

-

-

-

-

_

-

943,9

37,8

19,1

1,000,9

-

-

-

-

-

-

_

-

	I			SUCCESS				WILLI	
	Budget / Operating Plan								
						2017-1	8		
Total Revenue	-	-	-	7,426,868	(7,426,868)		-	7,426	
Total Expenses	-	-	-	7,609,001	7,609,001	-	-	7,609	
Net Income	-	-	-	(182,133)	182,133		-	(182	
Actual Student Enrollment	-	-	-			-	-		
	_				TOTAL				
*NOTE: Encellment Devenue and Evrediture Date IN the 'Tatel and Verience		Current	Actual		Actual	Original	Actual	515	
*NOTE: Enrollment, Revenue and Expediture Data IN the 'Total and Variance Analysis' Section is Based on LAST ACTUAL Quarter Completed		Budget	VS.	Current	VS.	Budget	VS.	Origi	
Analysis Section is Based on LAST ACTORE quarter completed		(Current	Current	Budget - TY		(Current	Original	Budget	
	Actual	Quarter)	Budget	Dudget - 11	Budget TY	Quarter)	Budget	Duugei	
	, contain	Quality,	Daaget		Jugori	Qua,	Daugot		
SCHOOL OPERATIONS					1				
Board Expenses	-	-	-	-	-		-	200	
Classroom / Teaching Supplies & Materials	-	-	-	200,056	200,056	-	-	200	
Special Ed Supplies & Materials Textbooks / Workbooks	-		-	-	-		-	•	
				75,959	75,959			75	
Supplies & Materials other	-	-	-	88,066	88,066	-	-	88	
Equipment / Furniture	-	-	-		00,000	-			
Telephone Technology	-			136,800	136,800		-	136	
Student Testing & Assessment	-	-	-		8,041	-		-	
Field Trips	-	-			54,909	-			
Transportation (student)	-	-		19,416	19,416	-	-		
Student Services - other	-	-		90,976	90,976	-		90	
Office Expense	-	-		105 110	195,440	-		195	
Staff Development	-	-		139,536	139,536			133	
Staff Recruitment	-	-	-		32,425	-			
Student Recruitment / Marketing	-	-	-	05.000	65,699	-		0.5	
School Meals / Lunch	-	-	-	364,785	364,785	-		004	
Travel (Staff)	-	-	-	34,200	34,200	-		34	
Fundraising	-	-	-			-	-		
Other	=	_	=	3,845	3,845	<u> </u>	_	3	
TOTAL SCHOOL OPERATIONS	-	-		1,510,153	1,510,153			1,510	
	L			1,010,100	1,010,100			1,010	
FACILITY OPERATION & MAINTENANCE				40.070	40.070			10	
Insurance		-	-	40,272	40,272		-	40	
Janitorial	-	-	-	-	-		-		
Building and Land Rent / Lease / Facility Finance Interest	-	-	-		53,628		-	E2	
Repairs & Maintenance	-	-	-	53,628	55,028	-	-	53	
Equipment / Furniture	-	-	-	-	-	-	-		
Security				-	-			· · · · · · · · · · · · · · · · · · ·	
		_			<u> </u>				
TOTAL FACILITY OPERATION & MAINTENANCE	-	-	-	93,899	93,899	-	-	93	
DEPRECIATION & AMORTIZATION	-	-	-	795,115	795,115	-	-	795	
RESERVES / CONTINGENCY	-	-	-	-	-	-	-		
				7 000 001	7 000 001			7.000	
TOTAL EXPENSES	 Page 40 of 50		=	7,609,001	7,609,001		-	7,609	

			S	SUCCESS A	ACADEMY (CHARTER S	SCHOOL - V	VILLIAI
					Bud	get / Operat	ting Plan	
						2017-18	3	
Total Revenue	-	-	-	7,426,868	(7,426,868)	-	-	7,426,8
Total Expenses		-	-	7,609,001	7,609,001	-	-	7,609,0
Net Income		-	-	(182,133)	182,133	-	-	(182 ,1
Actual Student Enrollment	-	-	-			-	-	
					TOTALS	AND VARIAN	CE ANALYSI	S
*NOTE: Enrollment, Revenue and Expediture Data IN the 'Total and Variance		Current	Actual		Actual	Original	Actual	
Analysis' Section is Based on LAST ACTUAL Quarter Completed		Budget	VS.	Current	VS.	Budget	VS.	Origin

Actual

-

Current

Budget

-

Budget - TY

(182,133)

Current

Budget TY

182,133

(Current

Quarter)

-

Original

Budget

-

Budget -

<u>(182,1</u>

(Current

Quarter)

-

NET INCOME

				SUCCESS A		a HARTER a	Sigh Color	. WILL 14
	1					get /2 0 p7er1a	-	
					Buu	2017-1		
Total Revenue				7,426,868	(7 426 969)		0	7 426
		-	-		(7,426,868)		-	7,426,
Total Expenses Net Income		-	-	7,609,001 (182,133)	7,609,001 182,133		-	7,609, (182,
Actual Student Enrollment	:	-	-	(102,133)	102,133	:	-	(102,
		1	1		TOTALS			SIS
					TOTALS	AND VARIAN	ICE ANALYS	SIS
*NOTE: Enrollment, Revenue and Expediture Data IN the 'Total and Variance	1	Current	Actual		Actual	Original	Actual	
Analysis' Section is Based on LAST ACTUAL Quarter Completed	1	Budget	vs.	Current	vs.	Budget	VS.	Origir
	Actual	(Current Quarter)	Current Budget	Budget - TY	Current Budget TY	(Current Quarter)	Original Budget	Budget
	1				-	Quarter	Duuget	
ENROLLMENT - *School Districts Are Linked To Above Entries*	* Enrollmen	t Data Based	on Last Actu	ual Quarter Co	mpleted			
NYC CHANCELLOR'S OFFICE	-	-	-	_		-	-	
_	-	-		_		-	_	-
-	-	-	-	-		-	-	
-	-	-	-			-	-	
-	-	-	-			-	-	
-	-	-	-	_		-	-	
-	-	-	-	_		-	-	
-	-	-	-	_		-	-	
	-	-		_		-	_	-
-	-	-	-	-		-	-	-
-	-	-	-			-	-	
-	-	-	-			-	-	
-	-	-	-	_		-	-	·
ALL OTHER School Districts: (Count = 0)	-	-	-	_		-	-	
TOTAL ENROLLMENT	<u> </u>	<u>-</u>	<u>-</u>			<u> </u>	<u>-</u>	
REVENUE PER PUPIL	-	<u>_</u>	-			<u>-</u>	<u>-</u>	
EXPENSES PER PUPIL		_	_	7		_	_	

Total Revenue		(7,426,868)	-	-
Total Expenses		7,609,001	-	-
Net Income	182,133	-	-	
Actual Student Enrollment			-	
*NOTE: Enrollment, Revenue and Expediture Data IN the 'Total Analysis' Section is Based on LAST ACTUAL Quarter Cor	Actual vs. Original Budget TY	PY Actual (PY TY / No. of COMPLETED Actual CY	Actual CY vs. Actual PY	
REVENUE REVENUES FROM STATE SOURCES				
-	CY Per Pupil Rate	(0.000.000)		
NYC CHANCELLOR'S OFFICE	14,527	(6,293,096)	-	-
-	-		-	-
-	-	-	-	-
	-			-
-				
_			-	-
-	-	-	-	-
-	-	-	-	-
-	-	-	-	-
-	-	-	-	-
-	-	-	-	-
-	-	-	-	-
-	-		-	-
-	-		-	-
ALL OTHER School Districts: (Count = 0) TOTAL Per Pupil Revenue (Weighted Average Per Pupil Funding)	- 14,527	(6,293,096)	-	-
Special Education Revenue	14,521	(690,295)	-	
Grants		(000,200)		
Stimulus		-	-	-
DYCD (Department of Youth and Community Development)		-	-	-
Other		(149,454)	-	-
NYC DoE Rental Assistance		-	-	-
Other				=
TOTAL REVENUE FROM STATE SOURCES		(7,132,845)	-	-
REVENUE FROM FEDERAL FUNDING				
IDEA Special Needs		(26,064)	-	-
Title I		(143,640)	-	-
Title Funding - Other		(8,300)	-	-
School Food Service (Free Lunch)		-	-	-
Grants				
Charter School Program (CSP) Planning & Implementation		-	-	-
Other Page 43	of 50	-	-	-

BURG

Total Revenue	(7,426,868)	-	-
Total Expenses	7,609,001	-	-
Net Income	182,133	-	-
Actual Student Enrollment		-	
*NOTE: Enrollment, Revenue and Expediture Data IN the 'Total and Variance Analysis' Section is Based on LAST ACTUAL Quarter Completed	Actual vs. Original Budget TY	PY Actual (PY TY / No. of COMPLETED Actual CY	Actual CY vs. Actual PY
Other		_	_
TOTAL REVENUE FROM FEDERAL SOURCES	(178,004)	-	-
LOCAL and OTHER REVENUE			
Contributions and Donations	-	-	-
Fundraising	-	-	-
Erate Reimbursement	(43,869)	-	-
Earnings on Investments	-	-	-
Interest Income	-	-	-
Food Service (Income from meals)	-	-	-
Text Book	-	-	-
OTHER	(72,150)	_	-
TOTAL REVENUE FROM LOCAL and OTHER SOURCES	(116,018)	-	-
TOTAL REVENUE	<u>(7,426,868)</u>	-	

Total Revenue		(7,426,868)	-	-
Total Expenses		7,609,001	-	
Net Income		182,133	-	
Actual Student Enrollment		,	-	
	*NOTE: Enrollment, Revenue and Expediture Data IN the 'Total and Variance Analysis' Section is Based on LAST ACTUAL Quarter Completed		PY Actual (PY TY / No. of COMPLETED	Actual CY vs.
		Budget TY	Actual CY	Actual PY
EXPENSES	Quarter 0			
ADMINISTRATIVE STAFF PERSONNEL COSTS	No. of Positions			
Executive Management	_	-	-	
Instructional Management	_	294,750	-	
Deans, Directors & Coordinators		140,000	-	-
CFO / Director of Finance	-	-	-	-
Operation / Business Manager	_	265,000	-	-
Administrative Staff	<u> </u>		Ξ	
TOTAL ADMINISTRATIVE STAFF	_	699,750	-	-
INSTRUCTIONAL PERSONNEL COSTS				
Teachers - Regular	-	822,528	-	-
Teachers - SPED	-	685,440	-	-
Substitute Teachers	-	-	-	-
Teaching Assistants	-	640,766	-	-
Specialty Teachers	-	526,932	-	-
Aides	-	-	-	-
Therapists & Counselors	-	65,000	-	-
Other		=	-	-
TOTAL INSTRUCTIONAL	-	2,740,666	-	-
NON-INSTRUCTIONAL PERSONNEL COSTS				
Nurse	-	-	-	-
Librarian	-	-	-	
Custodian	-	-	-	-
Security	-	-	-	
Other	<u> </u>	=	<u>-</u>	-
TOTAL NON-INSTRUCTIONAL	-	-	-	-
SUBTOTAL PERSONNEL SERVICE COSTS	-	3,440,416	-	-
PAYROLL TAXES AND BENEFITS				
Payroll Taxes		304,158	_	
Fringe / Employee Benefits		361,083	-	
Retirement / Pension		103,212		
TOTAL PAYROLL TAXES AND BENEFITS		768,453	-	
IVIAL FAIRULL IAALS AND DENEFTIS			-	
TOTAL PERSONNEL SERVICE COSTS	- Page 45 of 50	4,208,869	-	-

Total Revenue	(7,426,868)	-	-
Total Expenses	7,609,001	-	-
Net Income	182,133	-	-
Actual Student Enrollment		-	
*NOTE: Enrollment, Revenue and Expediture Data IN the 'Total and Variance Analysis' Section is Based on LAST ACTUAL Quarter Completed	Actual BUR G s. Original Budget TY	PY Actual (PY TY / No. of COMPLETED Actual CY	Actual CY vs. Actual PY
CONTRACTED SERVICES			
Accounting / Audit	-	-	-
Legal	-	-	
Management Company Fee	943,964	-	
Nurse Services	-	-	
Food Service / School Lunch	-	-	
Payroll Services	37,879	-	
Special Ed Services	-	-	
Titlement Services (i.e. Title I)	-	-	
Other Purchased / Professional / Consulting	<u>19,121</u>	-	
TOTAL CONTRACTED SERVICES	1,000,964	-	

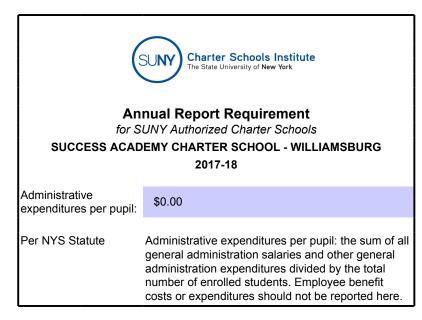
BURG

Total Revenue	(7,426,868)	-	
otal Expenses	7,609,001	-	
let Income	182,133	-	
Actual Student Enrollment		-	
	Actual	PV Actual (PV TV	
*NOTE: Enrollment, Revenue and Expediture Data IN the 'Total and Variance Analysis' Section is Based on LAST ACTUAL Quarter Completed	vs. Original Budget TY	PY Actual (PY TY / No. of COMPLETED Actual CY	Actual C vs. Actual PY
SCHOOL OPERATIONS			
Board Expenses	-	-	
Classroom / Teaching Supplies & Materials	200,056	-	
Special Ed Supplies & Materials	-	-	
Textbooks / Workbooks	-	-	
Supplies & Materials other	75,959	-	
Equipment / Furniture	88,066	-	
Telephone	-	-	
Technology	136,800	-	
Student Testing & Assessment	8,041	-	
Field Trips	54,909	-	
Transportation (student)	19,416	-	
Student Services - other	90,976	-	
Office Expense	195,440	-	
Staff Development	139,536	-	
Staff Recruitment	32,425	-	
Student Recruitment / Marketing	65,699	-	
School Meals / Lunch	364,785	-	
Travel (Staff)	34,200	-	
Fundraising	-	-	
Other	<u>3,845</u>		
TOTAL SCHOOL OPERATIONS	1,510,153	-	
FACILITY OPERATION & MAINTENANCE			
Insurance	40,272	-	
Janitorial		-	
Building and Land Rent / Lease / Facility Finance Interest	-	_	
Repairs & Maintenance	53,628	-	
Equipment / Furniture	-	-	
Security	-	-	
Utilities	-		
TOTAL FACILITY OPERATION & MAINTENANCE	93,899	-	
DEPRECIATION & AMORTIZATION	795,115	-	
RESERVES / CONTINGENCY	-	-	
OTAL EXPENSES	7,609,001	_	
Page 47 of 50	1,009,001	=	

BURG	
BURG	

Total Revenue	(7,426,868)	-	-
Total Expenses	7,609,001	-	-
Net Income	182,133	-	-
Actual Student Enrollment		-	
*NOTE: Enrollment, Revenue and Expediture Data IN the 'Total and Variance Analysis' Section is Based on LAST ACTUAL Quarter Completed	Actual vs. Original Budget TY	PY Actual (PY TY / No. of COMPLETED Actual CY	Actual CY vs. Actual PY
NET INCOME	182,133	-	=

Fotal Revenue	(7,426,868)	-	-
Total Expenses	7,609,001	-	=
Net Income	182,133	-	-
Actual Student Enrollment		-	
*NOTE: Enrollment, Revenue and Expediture Data IN the 'Total and Variance Analysis' Section is Based on LAST ACTUAL Quarter Completed	Actual vs. Original Budget TY	PY Actual (PY TY / No. of COMPLETED Actual CY	Actual CY vs. Actual PY
ENROLLMENT - *School Districts Are Linked To Above Entries*			
NYC CHANCELLOR'S OFFICE		-	-
-		-	-
-		-	
-		-	-
-		-	
-		-	
-		-	
-		-	
-		-	
-		-	
-		-	
-		-	
-		-	
-		-	
ALL OTHER School Districts: (Count = 0)		-	
TOTAL ENROLLMENT		<u>-</u>	
REVENUE PER PUPIL		-	
		_	
EXPENSES PER PUPIL		<u>-</u>	



***NOTE: THIS TAB ONLY NEEDS TO BE COMPLETED FOR Q4**

Trustee Name:

andrew stone

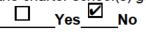
Name of Charter School Education Corporation (for an unmerged school, this is the Charter School Name):

Success Academy Charter Schools - NYC

- 1. List all positions held on the education corporation board (e.g., president, treasurer, parent representative).
- 2. Is the trustee an employee of any school operated by the Education Corporation? _____Yes___No

If **Yes**, for each school, please provide a description of the position(s) you hold, your responsibilities, your salary and your start date.

3. Is the trustee an employee or agent of the management company or institutional partner of the charter school(s) governed by the Education Corporation?



If Yes, for each school, please provide a description of the position(s) you hold, your
responsibilities, your salary and your start date.

Date(s)	Nature of Financial Interest/Transaction	Steps taken to avoid a conflict of interest, (e.g., did not vote, did not participate in discussion)	Name of person holding interest or engaging in transaction and relationship to yourself		
	Please write "NONE" if applicable. Do not leave below blank.				
none	none	none	none		

Organization conducting business with the school(s)	Nature of business conducted	Approximate value of the business conducted	Name of Trustee and/or immediate family member of household holding an interest in the organization conducting business with the school(s) and the nature of the interest	Steps Taken to Avoid Conflict of Interest
	Please wr	ite "NONE" if app	licable. Do not leave below blanl	κ.
none	none	none	none	none

andrew Stone	Jun 7, 2017
Signature	Date

Business Telephone:
Business Address:
E-mail Address:
Home Telephone:
Home Address:

Trustee Name:

Brian T. Levine

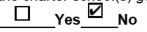
Name of Charter School Education Corporation (for an unmerged school, this is the Charter School Name):

Success Academy Charter Schools - NYC

- 1. List all positions held on the education corporation board (e.g., president, treasurer, parent representative). Board Member
- Is the trustee an employee of any school operated by the Education Corporation?
 ☐ Yes ☑ No

If **Yes**, for each school, please provide a description of the position(s) you hold, your responsibilities, your salary and your start date.

3. Is the trustee an employee or agent of the management company or institutional partner of the charter school(s) governed by the Education Corporation?



If Yes, for each school, please provide a description of the position(s) you hold, your
responsibilities, your salary and your start date.

Date(s)	Nature of Financial Interest/Transaction	Steps taken to avoid a conflict of interest, (e.g., did not vote, did not participate in discussion)	Name of person holding interest or engaging in transaction and relationship to yourself		
	Please write "NONE" if applicable. Do not leave below blank.				
none	none	none	none		

Organization conducting business with the school(s)	Nature of business conducted	Approximate value of the business conducted	Name of Trustee and/or immediate family member of household holding an interest in the organization conducting business with the school(s) and the nature of the interest	Steps Taken to Avoid Conflict of Interest
	Please wr	ite "NONE" if app	licable. Do not leave below blan	K.
none	none	none	none	none

Brian T. Levine Brian T. Levine (Jun 9, 2017)	Jun 9, 2017
Signature	Date

Business Telephone:
Business Address:
E-mail Address:
Home Telephone:
Home Address:

Trustee Name:

Bryan Binder


Name of Charter School Education Corporation (for an unmerged school, this is the Charter School Name):

Success Academy Charter Schools - NYC

- List all positions held on the education corporation board (e.g., president, treasurer, parent representative).
 Vice Chairman
- 2. Is the trustee an employee of any school operated by the Education Corporation? _____Yes____No

If **Yes**, for each school, please provide a description of the position(s) you hold, your responsibilities, your salary and your start date.

3. Is the trustee an employee or agent of the management company or institutional partner of the charter school(s) governed by the Education Corporation?



If Yes, for each school, please provide a description of the position(s) you hold, your
responsibilities, your salary and your start date.

Date(s)	Nature of Financial Interest/Transaction	Steps taken to avoid a conflict of interest, (e.g., did not vote, did not participate in discussion)	Name of person holding interest or engaging in transaction and relationship to yourself
Please write "NONE" if applicable. Do not lea		"NONE" if applicable. Do not leave	below blank.
	None		

Organization conducting business with the school(s)	Nature of business conducted	Approximate value of the business conducted	Name of Trustee and/or immediate family member of household holding an interest in the organization conducting business with the school(s) and the nature of the interest	Steps Taken to Avoid Conflict of Interest
	Please wri	ite "NONE" if app	licable. Do not leave below blank	ζ.
None				

Bryan Binder Bryan Binder (Jul 10, 2017)	Jul 10, 2017
Signature	Date

Business Telephone:		
Business Address:		
E-mail Address:		
Home Telephone:		
Home Address:		

Trustee Name:

Catherine Shainker


Name of Charter School Education Corporation (for an unmerged school, this is the Charter School Name):

Success Academy Charter Schools - NYC

- 1. List all positions held on the education corporation board (e.g., president, treasurer, parent representative). Head of Academics, Talent & Culture committee
- 2. Is the trustee an employee of any school operated by the Education Corporation? _____Yes___No

If **Yes**, for each school, please provide a description of the position(s) you hold, your responsibilities, your salary and your start date.

3. Is the trustee an employee or agent of the management company or institutional partner of the charter school(s) governed by the Education Corporation?



If Yes, for each school, please provide a description of the position(s) you hold, your
responsibilities, your salary and your start date.

Date(s)	Nature of Financial Interest/Transaction	Steps taken to avoid a conflict of interest, (e.g., did not vote, did not participate in discussion)	Name of person holding interest or engaging in transaction and relationship to yourself
	Please write	"NONE" if applicable. Do not leave	below blank.
	NONE	NONE	NONE

Organization conducting business with the school(s)	Nature of business conducted	Approximate value of the business conducted	Name of Trustee and/or immediate family member of household holding an interest in the organization conducting business with the school(s) and the nature of the interest	Steps Taken to Avoid Conflict of Interest
	Please wri	ite "NONE" if app	licable. Do not leave below blank	κ.
	None	None	None	None

erine Shainker

Jun 6, 2017

Date

Signature

Business Telephone:	
Business Address:	
E-mail Address:	
Home Telephone:	
Home Address:	

Trustee Name:

Derrell Bradford


Name of Charter School Education Corporation (for an unmerged school, this is the Charter School Name):

Success Academy Charter Schools - NYC

- List all positions held on the education corporation board (e.g., president, treasurer, parent representative).
- 2. Is the trustee an employee of any school operated by the Education Corporation? _____Yes___No

If **Yes**, for each school, please provide a description of the position(s) you hold, your responsibilities, your salary and your start date.

3. Is the trustee an employee or agent of the management company or institutional partner of the charter school(s) governed by the Education Corporation?



If Yes, for each school, please provide a description of the position(s) you hold, your
responsibilities, your salary and your start date.

Date(s)	Nature of Financial Interest/Transaction	Steps taken to avoid a conflict of interest, (e.g., did not vote, did not participate in discussion)	Name of person holding interest or engaging in transaction and relationship to yourself		
	Please write "NONE" if applicable. Do not leave below blank.				
	None	None	None		

Organization conducting business with the school(s)	Nature of business conducted	Approximate value of the business conducted	Name of Trustee and/or immediate family member of household holding an interest in the organization conducting business with the school(s) and the nature of the interest	Steps Taken to Avoid Conflict of Interest
	Please wr	ite "NONE" if app	licable. Do not leave below blan	k.
None	None	None	None	None

errell Bradford

Jun 28, 2017

Signature

Date

Business Telephone:	
Business Address:	
E-mail Address:	
Home Telephone:	
Home Address:	

Trustee Name:

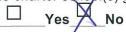
Name of Charter School Education Corporation (for an unmerged school, this is the Charter School Name):

Success Academy Charter Schools - NYC

- 1. List all positions held on the education corporation board (e.g., president, treasurer, parent representative).
- 2. Is the trustee an employee of any school operated by the Education Corporation?

If **Yes**, for each school, please provide a description of the position(s) you hold, your responsibilities, your salary and your start date.

3. Is the trustee an employee or agent of the management company or institutional partner of the charter school(s) governed by the Education Corporation?



If **Yes**, for each school, please provide a description of the position(s) you hold, your responsibilities, your salary and your start date.

Date(s)	Nature of Financial Interest/Transaction	Steps taken to avoid a conflict of interest, (e.g., did not vote, did not participate in discussion)	Name of person holding interest or engaging in transaction and relationship to yourself
	Please write	"NONE" if applicable. Do not leave	below blank.
		NONE	

Organization conducting business with the school(s)	Nature of business conducted	Approximate value of the business conducted	Name of Trustee and/or immediate family member of household holding an interest in the organization conducting business with the school(s) and the nature of the interest	Steps Taken to Avoid Conflict of Interest
	Please wri	te "NONE" if app	licable. Do not leave below blan	ς.
		NON		
Signature	De	2	7/11 Date	/17

Business Telephone:	
Business Address:	
E-mail Address:	
Home Telephone:	
Home Address:	

Trustee Name:

Gregory R. Sawers

Name of Charter School Education Corporation (for an unmerged school, this is the Charter School Name):

Success Academy Charter Schools - NYC

- 1. List all positions held on the education corporation board (e.g., president, treasurer, parent representative).
- 2. Is the trustee an employee of any school operated by the Education Corporation?

If **Yes**, for each school, please provide a description of the position(s) you hold, your responsibilities, your salary and your start date.

3. Is the trustee an employee or agent of the management company or institutional partner of the charter school(s) governed by the Education Corporation?

Yes -No

If **Yes**, for each school, please provide a description of the position(s) you hold, your responsibilities, your salary and your start date.

Date(s)	Nature of Financial Interest/Transaction	Steps taken to avoid a conflict of interest, (e.g., did not vote, did not participate in discussion)	Name of person holding interest or engaging in transaction and relationship to yourself		
Please write NONE if applicable. Do not leave below blank					
Nore	Nure	None	None		

Organization conducting business with the school(s)	Nature of business conducted	Approximate value of the business conducted	Name of Trustee and/or immediate family member of household holding an interest in the organization conducting business with the school(s) and the nature of the interest	Steps Taken to Avoid Conflict of Interest	
	Please write 'NONE if applicable. Do not leave below blank				
Nore	Wore	Nure	Nore	None	

-126/6/17 Signature

Business Telephone:	NIA	
Business Address:	NIA	
E-mail Address:		
Home Telephone:		
Home Address: _		

Trustee Name:

Isela Bahena

Name of Charter School Education Corporation (for an unmerged school, this is the Charter School Name):

Success Academy Charter Schools - NYC

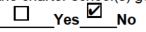
1. List all positions held on the education corporation board (e.g., president, treasurer, parent representative).

n/a

2. Is the trustee an employee of any school operated by the Education Corporation? _____Yes___No

If **Yes**, for each school, please provide a description of the position(s) you hold, your responsibilities, your salary and your start date.

3. Is the trustee an employee or agent of the management company or institutional partner of the charter school(s) governed by the Education Corporation?



If Yes, for each school, please provide a description of the position(s) you hold, your
responsibilities, your salary and your start date.

Date(s)	Nature of Financial Interest/Transaction	Steps taken to avoid a conflict of interest, (e.g., did not vote, did not participate in discussion)	Name of person holding interest or engaging in transaction and relationship to yourself
Please write		"NONE" if applicable. Do not leave	below blank.
	none		

Organization conducting business with the school(s)	Nature of business conducted	Approximate value of the business conducted	Name of Trustee and/or immediate family member of household holding an interest in the organization conducting business with the school(s) and the nature of the interest	Steps Taken to Avoid Conflict of Interest
	Please wr	ite "NONE" if app	licable. Do not leave below blanl	k.
	none			

<u>ISELA BAHENA</u> Isela Bahena (Jun 8, 2017)	Jun 8, 2017
Signature	Date

Business Telephone:
Business Address:
E-mail Address:
E-mail Address:
Home Telephone:
Home Address:

Trustee Name:

jarrett posner

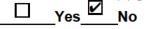
Name of Charter School Education Corporation (for an unmerged school, this is the Charter School Name):

Success Academy Charter Schools - NYC

- List all positions held on the education corporation board (e.g., president, treasurer, parent representative).
 Board member
- 2. Is the trustee an employee of any school operated by the Education Corporation? _____Yes____No

If **Yes**, for each school, please provide a description of the position(s) you hold, your responsibilities, your salary and your start date.

3. Is the trustee an employee or agent of the management company or institutional partner of the charter school(s) governed by the Education Corporation?



If Yes, for each school, please provide a description of the position(s) you hold, your
responsibilities, your salary and your start date.

Date(s)	Nature of Financial Interest/Transaction	Steps taken to avoid a conflict of interest, (e.g., did not vote, did not participate in discussion)	Name of person holding interest or engaging in transaction and relationship to yourself
Please write		"NONE" if applicable. Do not leave	below blank.
	none		

Organization conducting business with the school(s)	Nature of business conducted	Approximate value of the business conducted	Name of Trustee and/or immediate family member of household holding an interest in the organization conducting business with the school(s) and the nature of the interest	Steps Taken to Avoid Conflict of Interest
	Please wri	ite "NONE" if app	licable. Do not leave below blank	٢.
none				

jarrett <u>POSNEr</u> jarrett posner (^g ul 10, 2017)	Jul 10, 2017
Signature	Date

usiness Telephone:
usiness Address:
mail Address:
ome Telephone:
ome Address:

Trustee Name:

Khadijah Pickél

Name of Charter School Education Corporation (for an unmerged school, this is the Charter School Name):

Success Academy Charter Schools - NYC

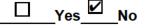
List all positions held on the education corporation board (e.g., president, treasurer, parent 1. representative).

Parent Representative

2. Is the trustee an employee of any school operated by the Education Corporation? 🗌 Yes 🗹 No

If Yes, for each school, please provide a description of the position(s) you hold, your responsibilities, your salary and your start date.

3. Is the trustee an employee or agent of the management company or institutional partner of the charter school(s) governed by the Education Corporation?



If Yes, for each school, please provide a description of the position(s) you hold, your
responsibilities, your salary and your start date.

Date(s)	Nature of Financial Interest/Transaction	Steps taken to avoid a conflict of interest, (e.g., did not vote, did not participate in discussion)	Name of person holding interest or engaging in transaction and relationship to yourself
	Please write	"NONE" if applicable. Do not leave	below blank.
		None	

Organization conducting business with the school(s)	Nature of business conducted	Approximate value of the business conducted	Name of Trustee and/or immediate family member of household holding an interest in the organization conducting business with the school(s) and the nature of the interest	Steps Taken to Avoid Conflict of Interest
	Please wr	ite "NONE" if app	licable. Do not leave below blank	ζ.
			None	

Ki Jac Pick J. 126, 2017)	Jul 26, 2017
Signature	Date

Business Telephone:	
Business Address:	
E-mail Address:	
Home Telephone:	
Home Address:	

Trustee Name:

Lorenzo Smith III

Name of Charter School Education Corporation (for an unmerged school, this is the Charter School Name):

Success Academy Charter Schools - NYC

1. List all positions held on the education corporation board (e.g., president, treasurer, parent representative).

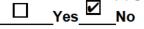


2. Is the trustee an employee of any school operated by the Education Corporation? _____Yes___No

If **Yes**, for each school, please provide a description of the position(s) you hold, your responsibilities, your salary and your start date.

N/A

3. Is the trustee an employee or agent of the management company or institutional partner of the charter school(s) governed by the Education Corporation?



If **Yes**, for each school, please provide a description of the position(s) you hold, your responsibilities, your salary and your start date.

N/A

Date(s)	Nature of Financial Interest/Transaction	Steps taken to avoid a conflict of interest, (e.g., did not vote, did not participate in discussion)	Name of person holding interest or engaging in transaction and relationship to yourself
	Please write	"NONE" if applicable. Do not leave	below blank.
	None		

Organization conducting business with the school(s)	Nature of business conducted	Approximate value of the business conducted	Name of Trustee and/or immediate family member of household holding an interest in the organization conducting business with the school(s) and the nature of the interest	Steps Taken to Avoid Conflict of Interest
	Please wri	ite "NONE" if app	licable. Do not leave below blan	k.
JPMC	Credit facility	\$10MM	Lorenzo Smith	Recusal from financing discussions

LOVENZO SMICH /// Lorenzo Smith III (Jun 7, 2017)	Jun 7, 2017
Signature	Date

Business Telephone:
Business Address:
E-mail Address:
Home Telephone:
Home Address:

Trustee Name:

richard barrera


Name of Charter School Education Corporation (for an unmerged school, this is the Charter School Name):

Success Academy Charter Schools - NYC

- 1. List all positions held on the education corporation board (e.g., president, treasurer, parent representative).
- 2. Is the trustee an employee of any school operated by the Education Corporation? _____Yes___No

If **Yes**, for each school, please provide a description of the position(s) you hold, your responsibilities, your salary and your start date.

3. Is the trustee an employee or agent of the management company or institutional partner of the charter school(s) governed by the Education Corporation?



If Yes, for each school, please provide a description of the position(s) you hold, your
responsibilities, your salary and your start date.

Date(s)	Nature of Financial Interest/TransactionSteps taken to avoid a conflict of interest, (e.g., did not vote, did not participate in discussion)		Name of person holding interest or engaging in transaction and relationship to yourself
	Please write	"NONE" if applicable. Do not leave	below blank.
	NONE	NONE	NONE

Organization conducting business with the school(s)	Nature of business conducted	Approximate value of the business conducted	Name of Trustee and/or immediate family member of household holding an interest in the organization conducting business with the school(s) and the nature of the interest	Steps Taken to Avoid Conflict of Interest	
	Please write "NONE" if applicable. Do not leave below blank.				
NONE	NONE	NONE	NONE	NONE	

richard barrera richard barrera (Jul 28, 2017)	Jul 28, 2017
Signature	Date

Business Telephone:
Business Address:
E-mail Address:
Home Telephone:
Home Address:

	SCLOSURE OF FINANCIAL INTEREST 'A CHARTER SCHOOL TRUSTEE1	FILING FOR SCHOOL YEAR:
1.	Name of charter school: <u>SULLESS</u> <u>ACAdemy</u> Trustee's name (print): <u>Robin</u> PelhA	Charter School
2.	Trustee's name (print): Robin P2lhA	<u>-</u>
3.	Position(s) on board (e.g. chair treasurer committee chair etc.):	
4.	Home address:	
5.	Business Address:	
6.	Daytime phone:	
7.	E-mail:	
8.	Is Trustee an employee of the school?YesNo. If you check	ed yes, please provide a

FOR INSTITUTE USE ONLY

9. Identify each interest/transaction (and provide the requested information) that you or any of your immediate family members have held or engaged in with the charter school during the prior school year. If there has been no such financial interest or transaction, please *write "None."* Please note that if you answered yes to Question 8, you need not disclose again your employment status, salary, etc.

description of the position you hold, your salary and your start date.

Date(s)	Nature of Financial Interest/Transaction	Steps Taken to Avoid a Conflict of Interest, (e.g., did not vote, did not participate in discussion)	Identity of Person Holding Interest or Engaging in Transaction (e.g., you and/or immediate family member (name)
Please write	"Npro" & applieabl	e. Do not leave thi	s space blank.

1 Form Revised May 24, 2006

10. Identify each individual, business, corporation, union association, firm, partnership, committee proprietorship, franchise holding company, joint stock company, business or real estate trust, non-profit organization, or other organization or group of people doing business with the charter school *and* in which such entity, during the preceding school year, you and/or your immediate family member(s) had a financial interest or other relationship. If you are a member, director, officer or employee of an organization formally partnered with the school that is doing business with the school through a management or services agreement, you need not list every transaction between such entity and the school that is pursuant to such agreement; rather, please identify only the name of the entity, your position in the entity as well as the relationship between such entity and the relation in the relationship between such entity and the relation in the entity as well as the relationship between such entity and the school. If there was no financial interest, please *write "None.*"

Entity Conducting Business with the School	Nature of Business Conducted	Approximate Value of the Business Conducted	Name of Trustee and/or Immediate Family Holding an Interest in the Entity Conducting Business with the School and the Nature of the Interest	Steps Taken to Avoid Conflict of Interest
SUCCISS ACADEMU N.& WUNK Please	Chauter managener organizen write "None"	if applicable.	Rich Prena Do not leave this space b	'ank.

Signature

Date

Trustee Name:

anderp Chamani

Name of Charter School Education Corporation (for an unmerged school, this is the Charter School Name):

Success Academy Charter Schools - NYC

1. List all positions held on the education corporation board (e.g., president, treasurer, parent representative). Board Member of Schul

2. Is the trustee an employee of any school operated by the Education Corporation?

If **Yes**, for each school, please provide a description of the position(s) you hold, your responsibilities, your salary and your start date.

3. Is the trustee an employee or agent of the management company or institutional partner of the charter school(s) governed by the Education Corporation?

Yes No

If **Yes**, for each school, please provide a description of the position(s) you hold, your responsibilities, your salary and your start date.

Date(s)	Nature of Financial Interest/Transaction	Steps taken to avoid a conflict of interest, (e.g., did not vote, did not participate in discussion)	Name of person holding interest or engaging in transaction and relationship to yourself
	Please write	"NONE" if applicable. Do not leave	below blank
	None		

Organization conducting business with the school(s)	Nature of business conducted	Approximate value of the business conducted	Name of Trustee and/or immediate family member of household holding an interest in the organization conducting business with the school(s) and the nature of the interest	Steps Taken to Avoid Conflict of Interest
	Please wh	te "NONE" if app	licable. Do not leave below blan	k.
None				
Signature	1	\sim	7/27, Date	/17

Business Telephone:	:		
Business Address:			
E-mail Address:			
Home Telephone:			
Home Address:			

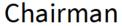
Trustee Name:

Samuel Cole

Name of Charter School Education Corporation (for an unmerged school, this is the Charter School Name):

Success Academy Charter Schools - NYC


List all positions held on the education corporation board (e.g., president, treasurer, parent 1. representative).



2. Is the trustee an employee of any school operated by the Education Corporation? 🗌 Yes 🗹 No

If Yes, for each school, please provide a description of the position(s) you hold, your responsibilities, your salary and your start date.

3. Is the trustee an employee or agent of the management company or institutional partner of the charter school(s) governed by the Education Corporation?



If Yes, for each school, please provide a description of the position(s) you hold, your
responsibilities, your salary and your start date.

Date(s)	Nature of Financial Interest/Transaction	Steps taken to avoid a conflict of interest, (e.g., did not vote, did not participate in discussion)	Name of person holding interest or engaging in transaction and relationship to yourself
	Please write	"NONE" if applicable. Do not leave	below blank.
	None		

Organization conducting business with the school(s)	Nature of business conducted	Approximate value of the business conducted	Name of Trustee and/or immediate family member of household holding an interest in the organization conducting business with the school(s) and the nature of the interest	Steps Taken to Avoid Conflict of Interest
Please write "NONE" if applicable. Do not leave below blank.				
None				

Samuel Cole Samuel Cole (Jun 14, 2017)	Jun 14, 2017	
Signature	Date	

Business Telephone:		
Business Address:		
E-mail Address:		
Home Telephone:		
Home Address:		

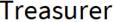
Trustee Name:

Scott J. Friedman

Name of Charter School Education Corporation (for an unmerged school, this is the Charter School Name):

Success Academy Charter Schools - NYC

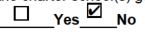
1. List all positions held on the education corporation board (e.g., president, treasurer, parent representative).



2. Is the trustee an employee of any school operated by the Education Corporation? _____Yes___No

If **Yes**, for each school, please provide a description of the position(s) you hold, your responsibilities, your salary and your start date.

3. Is the trustee an employee or agent of the management company or institutional partner of the charter school(s) governed by the Education Corporation?



If Yes, for each school, please provide a description of the position(s) you hold, your
responsibilities, your salary and your start date.

Date(s)	Nature of Financial Interest/Transaction	Steps taken to avoid a conflict of interest, (e.g., did not vote, did not participate in discussion)	Name of person holding interest or engaging in transaction and relationship to yourself
	Please write	"NONE" if applicable. Do not leave	below blank.
	NONE	NONE	NONE

Organization conducting business with the school(s)	Nature of business conducted	Approximate value of the business conducted	Name of Trustee and/or immediate family member of household holding an interest in the organization conducting business with the school(s) and the nature of the interest	Steps Taken to Avoid Conflict of Interest
	Please wri	ite "NONE" if app	licable. Do not leave below blanl	k.
NONE	NONE	NONE	NONE	NONE

Scott	7.	Friedman
Scott J. Fried	Iman	(Jun 6, 2017)

Jun 6, 2017

Signature

Date

Business Telephone:
Business Address:
E-mail Address:
Home Telephone:
Home Address:

Trustee Name:

Suleman E. Lunat


Name of Charter School Education Corporation (for an unmerged school, this is the Charter School Name):

Success Academy Charter Schools - NYC

- List all positions held on the education corporation board (e.g., president, treasurer, parent representative).
 Trustee
- 2. Is the trustee an employee of any school operated by the Education Corporation? _____Yes____No

If **Yes**, for each school, please provide a description of the position(s) you hold, your responsibilities, your salary and your start date.

3. Is the trustee an employee or agent of the management company or institutional partner of the charter school(s) governed by the Education Corporation?



If Yes, for each school, please provide a description of the position(s) you hold, your
responsibilities, your salary and your start date.

Date(s)	Nature of Financial Interest/Transaction	Steps taken to avoid a conflict of interest, (e.g., did not vote, did not participate in discussion)	Name of person holding interest or engaging in transaction and relationship to yourself
	Please write	"NONE" if applicable. Do not leave	below blank.
	None		

Organization conducting business with the school(s)	Nature of business conducted	Approximate value of the business conducted	Name of Trustee and/or immediate family member of household holding an interest in the organization conducting business with the school(s) and the nature of the interest	Steps Taken to Avoid Conflict of Interest
	Please wr	ite "NONE" if app	licable. Do not leave below blank	ζ.
None				

Suleman E. Lunat (Jun 26, 2017)	Jun 26, 2017
Signature	Date

Business Telephone:
Business Address:
E-mail Address:
Home Telephone:
Home Address:



Last updated: 07/28/2017

(tab across or use scroll bar at bottom of table)

1. Current Board Member Information

	Truste e Name	Email Addres s	Positio n on the Board	Commi ttee Affiliati ons	Voting Memb er Per By Laws? (Y/N)	Area of Experti se, and/or Additio nal Role at School (paren t, staff memb er, etc.)	Numbe r of Terms Served and Length of Each (Includ e electio n date and term expirat ion)	Numbe r of Board Mtgs Attend ed during 2016 17?
1	Bryan Binder		Vice Chair/ Vice Preside nt					
2	Derrell Bradfo rd							
3	Sam Chaina ni							
4	Sam Cole		Chair/ Board Preside nt					
5	Scott Friedm an		Treasu rer					
6	Sulem an Lunat							
	Graha							

7	m Officer			
8	Khadij ah Pickel	Parent Repres entativ e	No	
9	Jarrett Posner			
10	Greg Sawers	Secret ary		
11	Cate Shaink er			
12	lsela Bahen a			
13	Brian Levine			
14	Lorenz o Smith			
15	Andy Stone			
16	Robin Pzena			
17				
18				
19				
20				

2. Total Number of Members on (No response) June 30, 2016

3. Total Number of Members (No response)

Joining the Board 2016-17 School

Year

4. Total Number of Members(No response)Departing the Board during the2016-17 School Year

5. Number of Voting Members (No response)
2016-17, as set by the by-laws,
resolution or minutes

6. Number of Board Meetings bimonthly Conducted in the 2016-17 School Year

7. Number of Board MeetingsbimonthlyScheduled for the 2017-18School Year

Thank you.



Entry 11 Enrollment and Retention of Special Populations

Last updated: 07/27/2017

Instructions for Reporting Enrollment and Retention Strategies

Describe the efforts the charter school has made in 2016 2017 toward meeting targets to attract and retain enrollment of students with disabilities, English language learners, and students who are economically disadvantaged. In addition, describe the school's plans for meeting or making progress toward meeting its enrollment and retention targets in 2017 2018.

Recruitment/Attraction Efforts Toward Meeting Targets

	Describe Efforts Toward Meeting Recruitment Targets 2016 17)	Describe Plans Toward Meeting Recruitment Targets 2017 18)
	"Success Academy Charter Schools use robust outreach efforts to educate families about the option of applying to Success Academy schools. Each School's outreach goal is that every family within the School's Community School District ("CSD" or "in district") knows about the School and its world class educational program, so that the family can choose to apply. This level of outreach is critical to reaching typically underserved families within the community, including those targeted by the enrollment and retention targets.	"Success Academy Charter Schools use robust outreach efforts to educate families about the option of applying to Success Academy schools. Each School's outreach goal is that every family within the School's Community School District ("CSD" or "in district") knows about the School and its world class educational program, so that the family can choose to apply. This level of outreach is critical to reaching typically underserved families within the community, including those targeted by the enrollment and retention targets.
	All Success Academy schools undertake numerous outreach activities to recruit applicants. Some of the activities that promote the Schools and recruit applicants include:	All Success Academy schools undertake numerous outreach activities to recruit applicants. Some of the activities that promote the Schools and recruit applicants include:
	 Mailings and distributions to residents of the School's CSD, Mailings and distributions to residents in low income in district communities, 	 Mailings and distributions to residents of the School's CSD, Mailings and distributions to residents in low income in district communities,
	 Mailings and distributions to residents in mixed income in district communities, Targeted distribution of foreign language materials to foreign language speaking individuals and communities within the CSD, 	 Mailings and distributions to residents in mixed income in district communities, Targeted distribution of foreign language materials to foreign language speaking individuals and communities within the CSD,
Econom ically	as determined by each School, • Advertisements, flyers, and/or marketing materials posted in local newspapers,	as determined by each School, • Advertisements, flyers, and/or marketing materials posted in local newspapers,

Disadva ntaged	supermarkets, community centers, and/or apartment complexes, and/or • Open houses at the Schools and informational sessions hosted at public and private venues frequented by families of young children, including daycare and nursery schools.	supermarkets, community centers, and/or apartment complexes, and/or • Open houses at the Schools and informational sessions hosted at public and private venues frequented by families of young children, including daycare and nursery schools.
	Success Academy's outreach process ensures enrollment of students who qualify for the federal Free and Reduced Price Lunch program ("FRPL"). Outreach to families who likely have FRPL eligible children includes flyers and applications delivered to public housing apartment complexes, information sessions in community centers, and other strategies listed above.	Success Academy's outreach process ensures enrollment of students who qualify for the federal Free and Reduced Price Lunch program ("FRPL"). Outreach to families who likely have FRPL eligible children includes flyers and applications delivered to public housing apartment complexes, information sessions in community centers, and other strategies listed above.
	Each School offers a breakfast, snack (one or more times per day), and lunch program to all of its students free of charge. The Schools' leadership and staff also work hard to help ensure that challenges in the home do not impact student learning or prevent students from receiving a top notch education. These efforts go a long way toward ensuring that students who are eligible for free and reduced price lunch have an opportunity to access the educational programs offered at the Schools."	Each School offers a breakfast, snack (one or more times per day), and lunch program to all of its students free of charge. The Schools' leadership and staff also work hard to help ensure that challenges in the home do not impact student learning or prevent students from receiving a top notch education. These efforts go a long way toward ensuring that students who are eligible for free and reduced price lunch have an opportunity to access the educational programs offered at the Schools."
English Langua ge Learner s	See above. In addition, Success Academy Charter Schools reinstated a lottery preference for ELL students in its admissions policy, commencing with admissions for the 2016 17 school year. Success Academy's focus on robust outreach and its highly successful programs for enrolled ELL students also serve to attract and retain ELL students.	See above. In addition, Success Academy Charter Schools reinstated a lottery preference for ELL students in its admissions policy, commencing with admissions for the 2016 17 school year. Success Academy's focus on robust outreach and its highly successful programs for enrolled ELL students also serve to attract and retain ELL students.
Student s with Disabilit ies	See above. In addition, all Success Academy schools are committed to serving children with disabilities. The Schools seek to attract all students, including special education students, by directing advertising and other recruitment efforts at a broad range of neighborhoods, pre school programs, and community centers that serve both special education and non special education students. Also, all schools operated by Success Academy have detailed plans for serving students with special education	See above. In addition, all Success Academy schools are committed to serving children with disabilities. The Schools seek to attract all students, including special education students, by directing advertising and other recruitment efforts at a broad range of neighborhoods, pre school programs, and community centers that serve both special education and non special education students. Also, all schools operated by Success Academy have detailed plans for serving students with special education

needs once they are enrolled. Through these outreach and service efforts, each School seeks to ensure that enrollment and retention rates are comparable to those of schools within its respective CSD and/or the district.	needs once they are enrolled. Through these outreach and service efforts, each School seeks to ensure that enrollment and retention rates are comparable to those of schools within its respective CSD and/or the district.
district.	district.

Retention Efforts Toward Meeting Targets

	Describe Efforts Toward Meeting Retention Targets 2016 17)	Describe Plans Toward Meeting Retention Targets 2017 18)
Econom ically Disadva ntaged	The Schools work to retain all of their students through the strength of their programs, their inspiring school culture, their efforts to meet students' individual needs, and through open communication lines with parents. Also, each School offers a breakfast, snack (one or more times per day), and lunch program to all of its students free of charge. The Schools' leadership and staff also work hard to help ensure that challenges in the home do not impact student learning or prevent students from receiving a top notch education. These efforts go a long way toward ensuring that students who are eligible for free and reduced price lunch have an opportunity to access the educational programs offered at the Schools.	The Schools work to retain all of their students through the strength of their programs, their inspiring school culture, their efforts to meet students' individual needs, and through open communication lines with parents. Also, each School offers a breakfast, snack (one or more times per day), and lunch program to all of its students free of charge. The Schools' leadership and staff also work hard to help ensure that challenges in the home do not impact student learning or prevent students from receiving a top notch education. These efforts go a long way toward ensuring that students who are eligible for free and reduced price lunch have an opportunity to access the educational programs offered at the Schools.
English Langua ge Learner s	The Schools work to retain all of their students through the strength of their programs, their inspiring school culture, their efforts to meet students' individual needs, and through open communication lines with parents. Success Academy maintains highly successful programs for enrolled ELL students.	The Schools work to retain all of their students through the strength of their programs, their inspiring school culture, their efforts to meet students' individual needs, and through open communication lines with parents. Success Academy maintains highly successful programs for enrolled ELL students.
Student s with Disabilit ies	The Schools work to retain all of their students through the strength of their programs, their inspiring school culture, their efforts to meet students' individual needs, and through open communication lines with parents. Also, all schools operated by Success Academy have detailed plans for serving students with special education needs once they are enrolled.	The Schools work to retain all of their students through the strength of their programs, their inspiring school culture, their efforts to meet students' individual needs, and through open communication lines with parents. Also, all schools operated by Success Academy have detailed plans for serving students with special education needs once they are enrolled.



Entry 12 Classroom Teacher and Administrator Attrition

Last updated: 08/01/2017

Report changes in teacher and administrator staffing.

Instructions for completing the Classroom Teacher and Administrator Attrition Tables Charter schools must complete the two tables named 2016-2017 Classroom Teacher and Administrator Attrition to report changes in teacher and administrator staffing in 2016-2017. Please provide the full time equivalent (FTE) of staff on June 30, 2016; the FTE for any departed staff from July 1, 2016 through June 30, 2017; the FTE for added staff from July 1, 2016 through June 30, 2017; and the FTE of staff added in newly created positions from July 1, 2016 through June 30, 2017 using the two tables provided.

Classroom Teacher Attrition Table

FTE Classroom Teachers on June 30, 2016	FTE Classroom Teachers Departed 7/1/16 6/30/17	FTE Classroom Teachers Filling Vacant Positions 7/1/16 6/30/17	FTE Classroom Teachers Added in New Positions 7/1/16 6/30/17	FTE of Classroom Teachers on June 30, 2017
47	4	6	5	54

Administrator Position Attrition Table

FTE Administrative Positions on June 30, 2016	FTE Administrators Departed 7/1/16 6/30/17	FTE Administrators Filling Vacant Positions 7/1/16 6/30/17	FTE Administrators Added in New Positions 7/1/16 6/30/17	FTE Administrative Positions on June 30, 2017
4	1	0	0	3

Thank you

2017-2018 ACADEMIC CALENDAR

Success Academy

*All dates are subject to change

SA

*All dates are subject to change		
Date	Event	Grades
August 2017		
Monday, August 14	First Day of School - Elementary Schools	Bronx 1, Bronx 2, Bronx 3 (Lower & Upper), Bronx 4, Harlem 1, Harlem 2, Harlem 4, Hell's Kitchen, Union Square, Upper West, Washington Heights Bed-Stuy 2, Bed-Stuy 3, Bensonhurst, Bergen Beach, Bushwick, Cobble Hill, Crown Heights, Flatbush, Prospect Heights, Williamsburg Far Rockaway, Rosedale, South Jamaica, Springfield Gardens
Friday, August 18	5th Grade Orientation - Middle Schools (First Day of School - Monday, August 21)	Bronx 1 MS, Bronx 2 MS, Bronx 3 MS Harlem Central, Harlem East, Harlem North Central, Harlem North West, Harlem West, Midtown West Bed-Stuy MS, Ditmas Park, Myrtle
Monday, August 21	First Day of School - Elementary Schools	Harlem 3, Harlem 5, Harlem 6 Bed-Stuy 1, Fort Greene
	First Day of School - Middle Schools & High Schools	High School for the Liberal Arts - Manhattan, High School for the Liberal Arts - Bronx
Friday, September 8	5th Grade Orientation (First Day of School - Monday, September 11)	Hudson Yards Middle School
Monday, September 18	First Day of School	Hudson Yards Elementary School
September 2017		
Monday, September 4 - Tuesday, September 5	No School: Labor Day and Teacher Training	All Grades
October 2017		
Monday, October 9	No School: Columbus Day	All Grades
Tuesday, October 10 - Wednesday, October 11	No School: Teacher Training	Grades K - 8
November 2017		
Monday, November 20 - Friday, November 24	No School: Thanksgiving Break and Teacher Training	All Grades
December 2017		
Friday, December 22 - Wednesday, January 3	No School: Winter Break and Teacher Training	All Grades
January 2018		
Monday, January 15	No School: Martin Luther King Jr. Day	All Grades
Tuesday, January 16	No School: Teacher Training	Grades K - 8
February 2018		
Monday, February 19 - Tuesday, February 20	No School: President's Day and Teacher Training	All Grades
March 2018		
Monday, March 5 - Monday, March 12	No School: Spring Break and Teacher Training	All Grades
April 2018		
Monday, April 16	No School	Grades K - 8
May 2018		
Friday, May 4 - Monday, May 7	No School: Teacher Training	Grades K - 8
Monday, May 28	No School: Memorial Day	All Grades
June 2018		
Wednesday, June 13	Last Day of School - Elementary Schools	Bronx 1, Bronx 2, Bronx 3 (Lower & Upper), Bronx 4, Harlem 1, Harlem 2, Harlem 3, Harlem 5, Harlem 6, Harlem 4, Hell's Kitchen, Union Square, Upper West, Washington Heights Bed-Stuy 1, Bed-Stuy 2, Bed-Stuy 3, Bensonhurst, Bergen Beach, Bushwick, Cobble Hill, Crown Heights, Flatbush, Ford Greene, Prospect Heights, Williamsburg Far Rockaway, Rosedale, South Jamaica, Springfield Gardens
Thursday, June 14	Last Day of School - High Schools	High School for the Liberal Arts - Manhattan, High School for the Liberal Arts - Bronx
Friday, June 22	Graduation - 8th Grade (MS Last Day of School - Thurs, June 21)	Bronx 1 MS, Bronx 2 MS, Bronx 3 MS Harlem Central, Harlem East, Harlem North Central, Harlem North West, Harlem West, Midtown West Bed-Stuy MS, Ditmas Park, Myrtle
Thursday, June 14	Last Day of School	Hudson Yards Elementary School Hudson Yards Middle School